

The IB Diploma Statistical Bulletin

May 2014 Examination Session



| The IB Diploma Programme statistical bulletin, M | May 2014 examination session. |
|--|-------------------------------|
|--|-------------------------------|

International Baccalaureate
Churchillplein 6, 2517 JW Den Haag
The Netherlands
Phone: +31 70 352 6297
Fax: +31 70 352 6003
Website: www.ibo.org

© International Baccalaureate Organization 2014

Statistical queries should be directed to

IB Answers: ibid@ibo.org

Table of Content

| Index | 3 |
|--------------------------------|-----|
| Summary | 4 |
| Schools | Ę |
| Candidates | 6 |
| Subjects & Results | 7 |
| Points Awarded | 8 |
| Extended Essay | Ć |
| Theory of Knowledge | 10 |
| | |
| | |
| Appendix | |
| Vernous Verno Oracido | 4.4 |
| Year on Year Growth | 11 |
| Candidates by Nationality | 12 |
| Candidates by School Country | 14 |
| Total Points Distribution | 15 |
| Examination Results by Subject | 16 |

Index: Key to abbreviations

Categories of registration

Diploma Programme candidates must register in one of four categories. These are identified by one of the following letters:

| D | Diploma | Candidates intending to complete the requirements for the award of an IB Diploma. |
|----|-------------|---|
| R* | Retake | Previous IB Diploma candidates who are seeking to improve their results. The highest grade obtained for a subject will contribute towards the IB Diploma. |
| С | Course | Candidates taking one or more subjects who are not seeking the award of the IB Diploma. |
| Α | Anticipated | Candidates intending to complete the requirements for one or two standard level subjects (excluding languages ab initio and pilot subjects) at the end of their first year of the Diploma Programme. They must complete all remaining IB Diploma requirements in the corresponding examination session in the following year. |

^{*} Unless otherwise stated, retake candidates are included in the dataset.

IB Regions

Schools authorized to offer the IB Diploma Programme are grouped by geographical region. The abbreviations used in the tables are the codes describing the following geographical regions:

IBAEM IB Africa, Europe and the Middle East

IBAP IB Asia-Pacific IB Americas

Subject groups

1 Studies in Languages and Literature

Language acquisition
Individuals and Societies
Experimental sciences

Mathematical and Computer Science

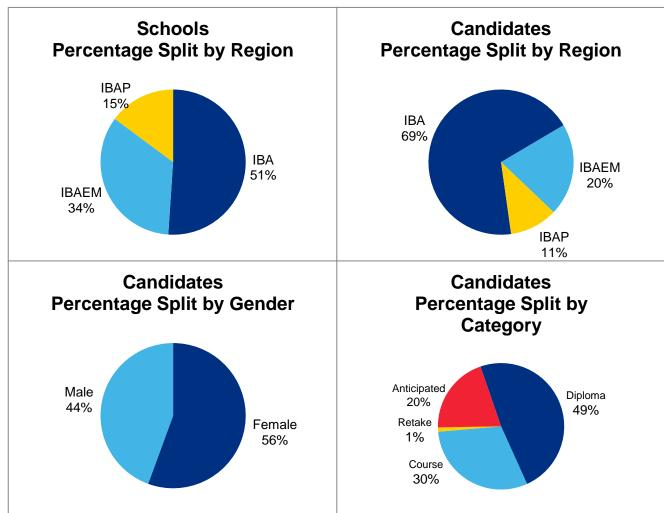
6 The Arts

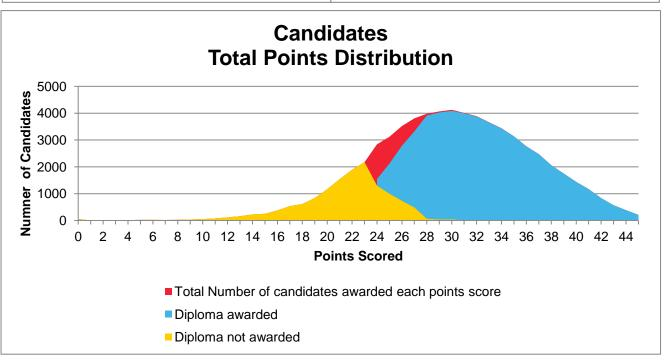
Other abbreviations

HL Higher level
SL Standard Level
TOK Theory of Knowledge
EE Extended Essay
PS Pilot Subject

SBS School-Based Syllabus

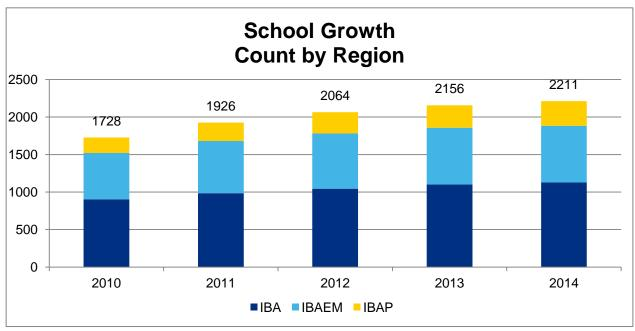
SUMMARY

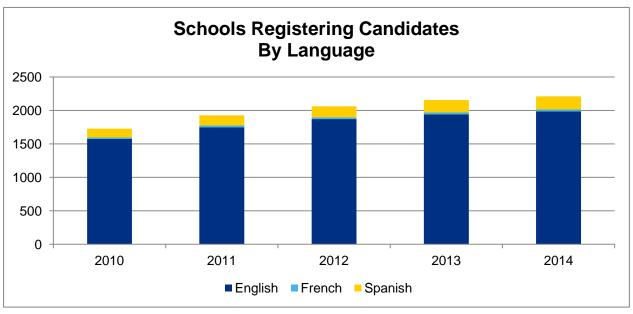




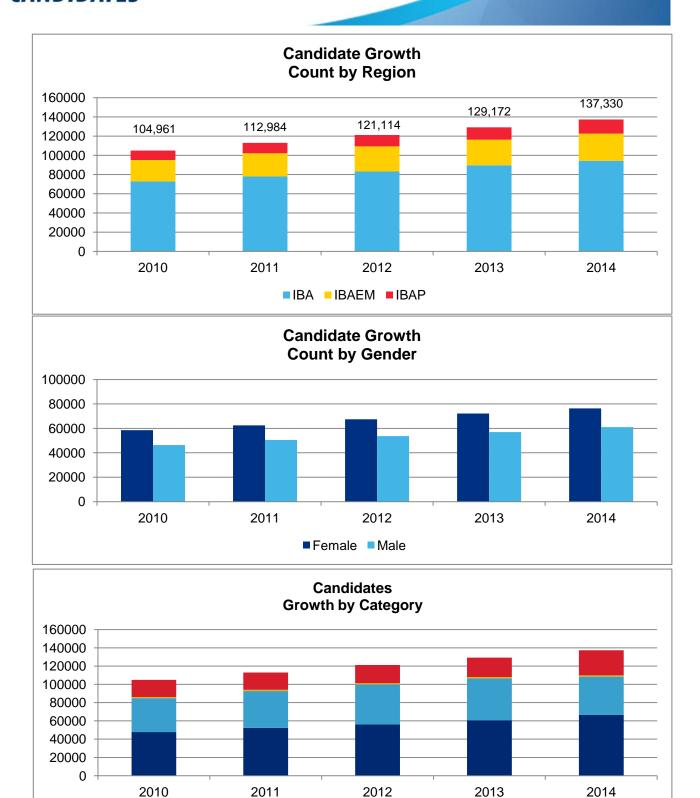
SCHOOLS

| Schools by Number of Candidates | | | | | | | | | | |
|---------------------------------|--------|--------|--------|--------|--------|--|--|--|--|--|
| School Size | May-10 | May-11 | May-12 | May-13 | May-14 | | | | | |
| 1-10 Candidates | 200 | 264 | 264 | 291 | 234 | | | | | |
| 11-30 Candidates | 506 | 559 | 619 | 631 | 665 | | | | | |
| 31-50 Candidates | 338 | 380 | 407 | 402 | 406 | | | | | |
| 51-80 Candidates | 272 | 274 | 298 | 325 | 379 | | | | | |
| 81-120 Candidates | 198 | 217 | 230 | 249 | 248 | | | | | |
| 121-200 Candidates | 155 | 161 | 165 | 175 | 177 | | | | | |
| Over 200 Candidates | 71 | 71 | 81 | 83 | 102 | | | | | |
| Total | 1740 | 1926 | 2064 | 2156 | | | | | | |





CANDIDATES



■ Certificate

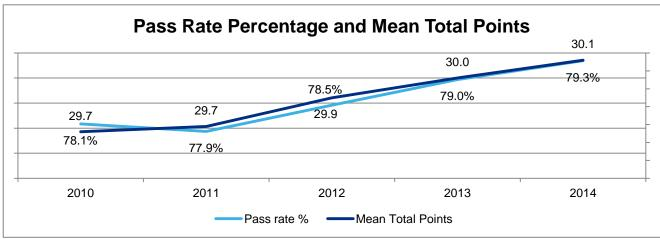
■ Diploma

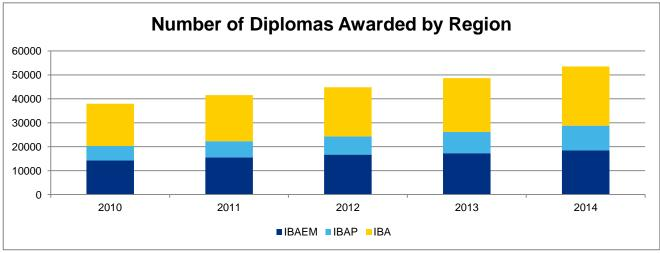
Retake

Anticipated

^{*}Please note: Anticipated candidates are allowed ot change their category to course and this will affect these figures.

RESULTS





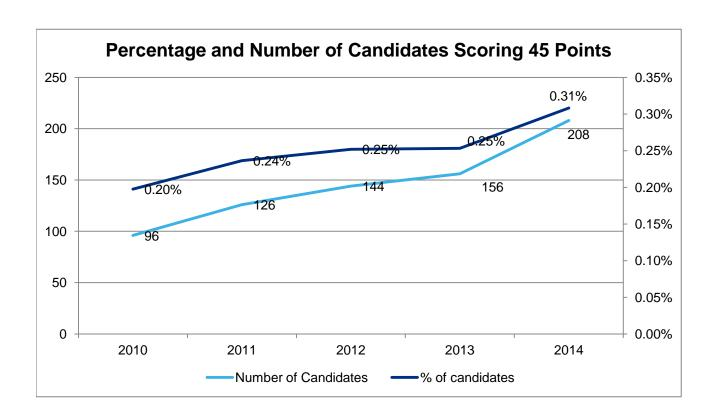
| Bilingual Diplomas Awarded | | | | | | | | | | | |
|----------------------------|-----------|---------|--------|-------------|--|--|--|--|--|--|--|
| Year | Bilingual | Diploma | Total | % Bilingual | | | | | | | |
| 2008 | 9,717 | 21,565 | 31,282 | 31.06% | | | | | | | |
| 2009 | 10,940 | 24,265 | 35,205 | 31.08% | | | | | | | |
| 2010 | 11,720 | 26,221 | 37,941 | 30.89% | | | | | | | |
| 2011 | 12,774 | 28,751 | 41,525 | 30.76% | | | | | | | |
| 2012 | 14,020 | 30,823 | 44,843 | 31.26% | | | | | | | |
| 2013 | 13,734 | 34,916 | 48,650 | 28.23% | | | | | | | |
| 2014 | 15,321 | 38,231 | 53,552 | 28.61% | | | | | | | |

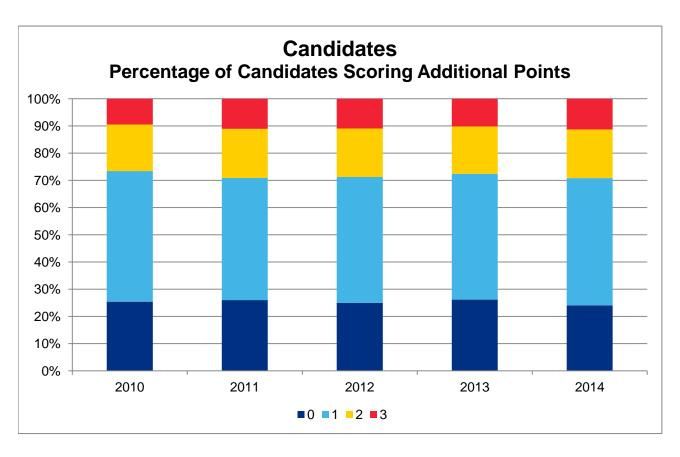
Subject Registrations by Examination Language and Subject Group

| | Tabject Regionations by Examination Earligated and Tabject Treap | | | | | | | | | | | |
|---------|--|--------|--------------------|------------|---------|---------|---------|--------|----------|-------|--|--|
| | | | Number of subjects | | | | | | | | | |
| Subject | | | | | | | | Higher | Standard | | | |
| group | English | French | German | Portuguese | Spanish | Turkish | Total | level | level | Total | | |
| Group 1 | - | - | _ | _ | _ | _ | 106,841 | 70 | 91 | 161 | | |
| Group 2 | - | _ | - | _ | _ | - | 78,971 | 20 | 34 | 54 | | |
| Group 3 | 142,980 | 1,105 | 268 | _ | 7,882 | _ | 152,235 | 8 | 9 | 17 | | |
| Group 4 | 112,217 | 896 | 235 | - | 6,577 | - | 119,925 | 5 | 7 | 12 | | |
| Group 5 | 77,803 | 579 | _ | _ | 4,854 | _ | 83,236 | 2 | 2 | 4 | | |
| Group 6 | 27,666 | 85 | - | - | 1,564 | - | 29,315 | 5 | 5 | 10 | | |
| PS | 175 | - | - | - | _ | _ | 175 | 1 | 1 | 2 | | |
| SBS | 2,302 | 10 | - | 126 | 173 | 290 | 2,901 | - | 13 | 13 | | |
| Totals | 363,143 | 2,675 | 503 | 126 | 21,050 | 290 | 573,599 | 111 | 162 | 273 | | |

^{*}Portugese and Turkish are only allowed for SBS.

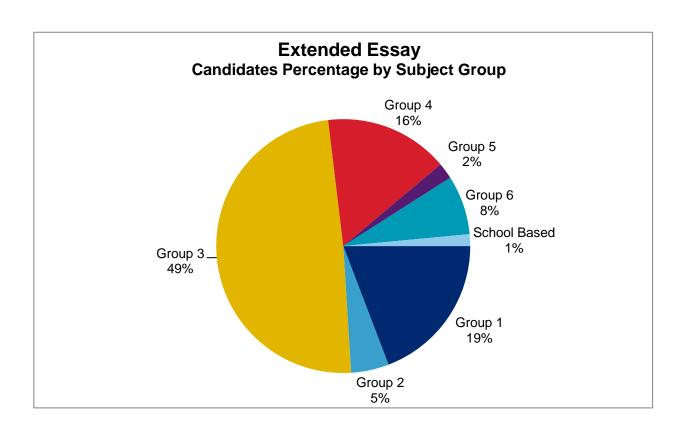
Points Awarded





Extended Essay

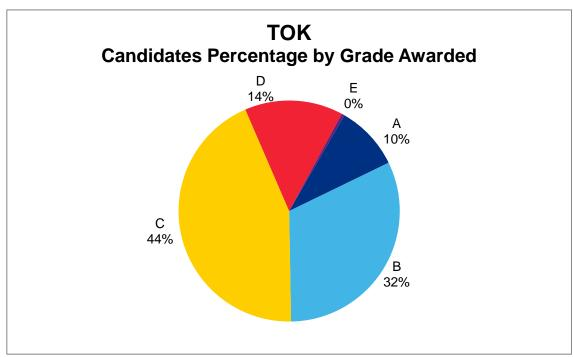
| Group | Α | В | С | D | E | N | Total candidates awarded grade | Total of all registered candidates | Percentage of candidates awarded grade |
|---|-------|--------|--------|--------|-------|-----|-----------------------------------|---------------------------------------|---|
| Group 1 | 2,737 | 3,772 | 4,399 | 1,837 | 125 | 106 | 12,870 | 12,976 | 99.2% |
| Group 2 | 678 | 941 | 1,154 | 423 | 28 | 33 | 3,224 | 3,257 | 99.0% |
| Group 3 | 2,918 | 7,507 | 13,377 | 8,351 | 724 | 309 | 32,877 | 33,186 | 99.1% |
| Group 4 | 1,015 | 2,414 | 4,466 | 2,479 | 227 | 75 | 10,601 | 10,676 | 99.3% |
| Group 5 | 159 | 299 | 450 | 387 | 88 | 8 | 1,383 | 1,391 | 99.4% |
| Group 6 | 1,022 | 1,277 | 1,728 | 941 | 83 | 52 | 5,051 | 5,103 | 99.0% |
| Pilot Subject | 0 | 0 | 0 | 0 | 0 | 0 | Ō | Ō | |
| School Based | 54 | 135 | 383 | 394 | 37 | 13 | 1,003 | 1,016 | 98.7% |
| Total | 8,583 | 16,345 | 25,957 | 14,812 | 1,312 | 596 | | | |
| Percentage of candidates awarded a particular grade | 13% | 24% | 38% | 22% | 2% | 1% | 67,009 | 67,805 | 99.1% |

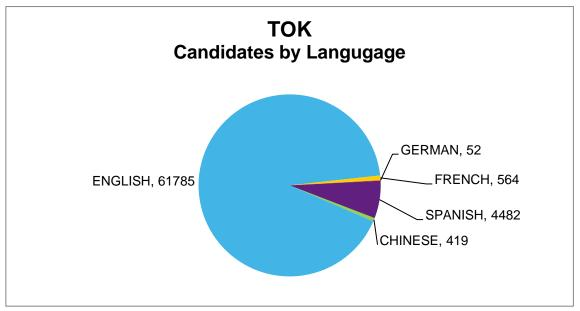


| Top 10 Extended | d Essay Su | bjects by (| Candidate | Count - Re | esults |
|-----------------|------------|-------------|-----------|------------|--------|
| Subject | Α | В | С | D | Е |
| HISTORY | 938 | 3137 | 6020 | 4057 | 286 |
| ENGLISH A | 1419 | 2426 | 3379 | 1514 | 104 |
| PSYCHOLOGY | 451 | 983 | 1843 | 1190 | 214 |
| BIOLOGY | 524 | 1040 | 1797 | 1044 | 103 |
| ECONOMICS | 286 | 851 | 1579 | 926 | 41 |
| VISUAL ARTS | 600 | 788 | 914 | 330 | 20 |
| PHYSICS | 116 | 475 | 1053 | 700 | 73 |
| BUS.& MAN. | 163 | 585 | 1053 | 471 | 17 |
| CHEMISTRY | 155 | 435 | 882 | 367 | 23 |
| GEOGRAPHY | 241 | 487 | 762 | 332 | 12 |

Theory of Knowledge

| TOK grade awarded | A | В | С | D | Е | N | Total of candidates awarded grade | Total of all registered candidates | Percentage of candidates awarded grade |
|--|-------|--------|--------|-------|------|------|---|------------------------------------|--|
| Number of candidates awarded grade | 6,303 | 21,241 | 29,138 | 9,586 | 276 | 758 | 66.544 | 67.302 98.9% | 00.004 |
| Percentage of candidates awarded grade | 9.4% | 31.6% | 43.3% | 14.2% | 0.4% | 1.1% | , | 67,302 | 90.970 |





APPENDIX

Year on Year Growth

| Year | Number of schools entered | Percentage of increase - Schools | Number of candidates examined | Percentage increase - Candidates | Average number of candidates per school | Number of Diploma Candidates | Average Number of Diploma Candidates per School |
|------|---------------------------|-------------------------------------|-------------------------------|-------------------------------------|---|---------------------------------|--|
| 1990 | 301 | - | 13,122 | - | 43.6 | 4,263 | 14.2 |
| 1991 | 322 | 7.0% | 14,528 | 10.7% | 45.1 | 4,784 | 14.9 |
| 1992 | 346 | 7.5% | 15,822 | 8.9% | 45.7 | 5,652 | 16.3 |
| 1993 | 370 | 6.9% | 17,223 | 8.9% | 46.5 | 6,375 | 17.2 |
| 1994 | 403 | 8.9% | 19,238 | 11.7% | 47.7 | 7,282 | 18.1 |
| 1995 | 434 | 7.7% | 20,920 | 8.7% | 48.2 | 8,326 | 19.2 |
| 1996 | 452 | 4.1% | 23,099 | 10.4% | 51.1 | 9,330 | 20.6 |
| 1997 | 501 | 10.8% | 26,210 | 13.5% | 52.3 | 10,784 | 21.5 |
| 1998 | 566 | 13.0% | 29,156 | 11.2% | 51.5 | 12,395 | 21.9 |
| 1999 | 630 | 11.3% | 32,650 | 12.0% | 51.8 | 13,930 | 22.1 |
| 2000 | 674 | 7.0% | 36,251 | 11.0% | 53.8 | 15,451 | 22.9 |
| 2001 | 739 | 9.6% | 40,047 | 10.5% | 54.2 | 16,746 | 22.7 |
| 2002 | 823 | 11.4% | 46,119 | 15.2% | 56.0 | 19,694 | 23.9 |
| 2003 | 883 | 7.3% | 51,384 | 11.4% | 58.2 | 22,491 | 25.5 |
| 2004 | 970 | 9.9% | 56,469 | 9.9% | 58.2 | 24,942 | 25.7 |
| 2005 | 1,054 | 8.7% | 63,084 | 11.7% | 59.9 | 27,767 | 26.3 |
| 2006 | 1,176 | 11.6% | 71,126 | 12.7% | 60.5 | 31,906 | 27.1 |
| 2007 | 1,288 | 9.5% | 78,860 | 10.9% | 61.2 | 35,653 | 27.7 |
| 2008 | 1,426 | 10.7% | 86,485 | 9.7% | 60.6 | 39,598 | 27.8 |
| 2009 | 1,579 | 10.7% | 95,244 | 10.1% | 60.3 | 44,759 | 28.3 |
| 2010 | 1,728 | 9.4% | 103,194 | 8.3% | 59.7 | 48,605 | 28.1 |
| 2011 | 1,926 | 11.5% | 111,276 | 7.8% | 57.8 | 53,288 | 27.7 |
| 2012 | 2,064 | 7.2% | 119,307 | 7.2% | 57.8 | 57,187 | 27.7 |
| 2013 | 2,156 | 4.5% | 127,075 | 6.5% | 58.9 | 61,644 | 28.6 |
| 2014 | 2,211 | 2.6% | 135,045 | 6.3% | 61.1 | 67,524 | 30.5 |

Number of Candidates by Nationality

| Country name | Candidate count | | |
|-----------------------------------|-----------------|--|-------|
| AFGHANISTAN | 73 | ESTONIA | 92 |
| ALBANIA | 49 | ETHIOPIA | 138 |
| ALGERIA | 15 | FAROE ISLANDS | 1 |
| AMERICAN SAMOA | 1 | FIJI | 11 |
| ANGOLA | 18 | FINLAND | 520 |
| ANTIGUA AND BARBUDA | 7 | FRANCE | 745 |
| ARGENTINA | 254 | GABON | 1 |
| ARMENIA | 40 | GAMBIA | 7 |
| ARUBA | 1 | GEORGIA | 36 |
| AUSTRALIA | 752 | GERMANY (9) | 2,004 |
| AUSTRIA | 267 | GHANA | 143 |
| AZERBAIJAN | 47 | GIBRALTAR | 1 |
| BAHAMAS | 32 | GREECE | 641 |
| BAHRAIN | 379 | GREENLAND | 4 |
| BANGLADESH | 165 | GUAM | 4 |
| BARBADOS | 11 | GUATEMALA | 63 |
| BELARUS | 28 | GUINEA | 8 |
| BELGIUM | 307 | GUYANA | 18 |
| BELIZE | 8 | HAITI | 68 |
| BENIN | 8 | HONDURAS | 139 |
| BERMUDA | 57 | HONG KONG | 738 |
| BHUTAN | 20 | HUNGARY | 151 |
| BOLIVIA | 70 | ICELAND | 33 |
| BOSNIA AND HERZEGOVINA | 154 | INDIA (4) | 3,816 |
| BOTSWANA | 18 | INDONESIA | 832 |
| BRAZIL | 574 | IRAN, ISLAMIC REPUBLIC OF | 176 |
| BRITISH INDIAN OCEAN TERRITORY | 3 | IRAQ | 77 |
| BRUNEI DARUSSALAM | 31 | IRELAND | 123 |
| BULGARIA | 175 | ISRAEL | 152 |
| BURKINA FASO | 4 | ITALY | 1,018 |
| BURUNDI | 15 | JAMAICA | 107 |
| CAMBODIA | 40 | JAPAN | 695 |
| CAMEROON | 26 | JERSEY | 1 |
| CANADA (2) | 10,070 | JORDAN | 533 |
| CAPE VERDE | 1 | KAZAKHSTAN | 73 |
| CAYMAN ISLANDS | 8 | KENYA | 198 |
| CHAD | 2 | KOREA, DEMOCRATIC PEOPLE'S REPUBLIC OF | 92 |
| CHILE | 599 | KOREA, REPUBLIC OF (10) | 1,995 |
| CHINA (7) | 2,677 | KOSOVO | 2 |
| COLOMBIA | 1,436 | KUWAIT | 139 |
| COMOROS | 1 | KYRGYZSTAN | 7 |
| CONGO | 20 | LAO PEOPLE'S DEMOCRATIC REPUBLIC | 12 |
| CONGO, THE DEMOCRATIC REPUBLIC OF | 11 | LATVIA | 97 |
| COSTA RICA | 173 | LEBANON | 176 |
| COTE D'IVOIRE | 9 | LESOTHO | 113 |
| CROATIA | 91 | LIBERIA | 20 |
| CUBA | 44 | LIBYAN ARAB JAMAHIRIYA | 19 |
| CURAÇAO | 16 | LIECHTENSTEIN | 7 |
| CYPRUS | 52 | LITHUANIA | 127 |
| CZECH REPUBLIC | 140 | LUXEMBOURG | 40 |
| DENMARK | 532 | MACAO | 15 |
| DOMINICA | 2 | MACEDONIA, THE FORMER YUGOSLAV REPUBLIC OF | 56 |
| DOMINICAN REPUBLIC | 55 | MADAGASCAR | 6 |
| ECUADOR | 980 | MALAWI | 13 |
| EGYPT | 464 | MALAYSIA | 962 |
| EL SALVADOR | 237 | MALDIVES | 12 |
| ERITREA | 23 | MALI | 8 |

| Country name | Candidate count | | |
|----------------------------------|-----------------|--|---------|
| MALTA | 24 | SERBIA | 91 |
| MARSHALL ISLANDS | 4 | SEYCHELLES | 3 |
| MAURITANIA | 1 | SIERRA LEONE | 12 |
| MAURITIUS | 29 | SINGAPORE | 394 |
| MEXICO (5) | 3,725 | SLOVAKIA | 111 |
| MICRONESIA FEDERATED STATES OF | 1 | SLOVENIA | 100 |
| MOLDOVA, REPUBLIC OF | 19 | SOMALIA | 21 |
| MONACO | 1 | SOUTH AFRICA | 231 |
| MONGOLIA | 51 | SPAIN (8) | 2,371 |
| MONTENEGRO | 21 | SRI LANKA | 81 |
| MOROCCO | 54 | SUDAN | 55 |
| MOZAMBIQUE | 16 | SURINAME | 3 |
| MYANMAR | 45 | SWAZILAND | 12 |
| NAMIBIA | 16 | SWEDEN | 1,141 |
| NEPAL | 158 | SWITZERLAND | 457 |
| NETHERLANDS (6) | 3,474 | SYRIAN ARAB REPUBLIC | 62 |
| NETHERLANDS ANTILLES | 11 | TAIWAN | 407 |
| NEW CALEDONIA | 1 | TAJIKISTAN | 4 |
| NEW ZEALAND | 184 | TANZANIA, UNITED REPUBLIC OF | 121 |
| NICARAGUA | 14 | THAILAND | 490 |
| NIGER | 3 | TIMOR-LESTE | 7 |
| NIGERIA | 190 | TOGO | 24 |
| NORTHERN MARIANA ISLANDS | 1 | TONGA | 6 |
| NORWAY | 712 | TRINIDAD AND TOBAGO | 23 |
| OMAN | 64 | TUNISIA | 18 |
| OTHER | 24 | TURKEY | 708 |
| PAKISTAN | 299 | TURKMENISTAN | 3 |
| PALESTINIAN TERRITORY, OCCUPIED | 116 | TURKS AND CAICOS ISLANDS | 1 |
| PANAMA | 39 | UGANDA | 51 |
| PAPUA NEW GUINEA | 5 | UKRAINE | 138 |
| PARAGUAY | 7 | UNITED ARAB EMIRATES | 65 |
| PERU | 202 | UNITED AKAD EMIKATES UNITED KINGDOM (3) | 4,828 |
| PHILIPPINES | 642 | | |
| POLAND | 1,040 | UNITED STATES (1) UNITED STATES MINOR OUTLYING ISLANDS | 73,028 |
| PORTUGAL | 247 | URUGUAY | 28 |
| | 34 | UZBEKISTAN | 19 |
| PUERTO RICO | 80 | | 19 |
| QATAR | | VANUATU | |
| ROMANIA | 175 | VENEZUELA | 330 |
| RUSSIAN FEDERATION | 604 | VIETNAM | 485 |
| RWANDA | 56 | VIRGIN ISLANDS, BRITISH | 5 |
| SAINT KITTS AND NEVIS | 3 | VIRGIN ISLANDS, U.S. | 14 |
| SAINT LUCIA | 1 | WESTERN SAHARA | 2 |
| SAINT VINCENT AND THE GRENADINES | 4 | YEMEN | 18 |
| SAMOA | 3 | YUGOSLAVIA | 1 |
| SAUDI ARABIA | 253 | ZAMBIA | 36 |
| SENEGAL | 24 | ZIMBABWE | 59 |
| | | | 137,330 |

Top ten countries ranks displayed in brackets.

Total number of nationalities: 211 (205 are above, 6 nationalities are from dual nationality candidates whose second nationality is not in the above).

Candidates with dual nationality (second nationality is not included in the above): 13,597.

Number of Candidates by Country of School

| Country Name | Number of Candidates |
|--------------------------------------|----------------------|
| ANGOLA | Registered 22 |
| ANTIGUA AND BARBUDA | 9 |
| ARGENTINA | 161 |
| ARMENIA | 18 |
| AUSTRALIA | 310 |
| AUSTRIA | 380 |
| AZERBAIJAN | 38 |
| BAHAMAS | 49 |
| BAHRAIN BANGLADESH | 489 97 |
| BARBADOS | 9 |
| BELGIUM | 318 |
| BERMUDA | 69 |
| BOLIVIA | 24 |
| BOSNIA AND HERZEGOVINA | 172 |
| BOTSWANA | 6 |
| BRAZIL | 557 |
| BRUNEI DARUSSALAM | 68 |
| BULGARIA | 85 |
| CAMBODIA | 80 |
| CANADA (2) CAYMAN ISLANDS | 10,661 12 |
| CATMAN ISLANDS | 636 |
| CHINA (6) | 2,912 |
| COLOMBIA | 1,280 |
| COSTA RICA | 256 |
| CROATIA | 74 |
| CUBA | 9 |
| CURAÇAO | 40 |
| CYPRUS | 53 |
| CZECH REPUBLIC | 262 |
| DENMARK | 533 |
| DOMINICAN REPUBLIC | 40 968 |
| ECUADOR EGYPT | 383 |
| EL SALVADOR | 162 |
| ESTONIA | 60 |
| ETHIOPIA | 89 |
| FIJI | 4 |
| FINLAND | 496 |
| FRANCE | 510 |
| GEORGIA | 33 |
| GERMANY | 1,480 |
| GHANA GREECE | 196 |
| GUAM | 673 28 |
| GUATEMALA | 12 |
| GUERNSEY | 5 |
| HONDURAS | 115 |
| HONG KONG (9) | 1,962 |
| HUNGARY | 130 |
| ICELAND | 33 |
| INDIA (7) | 2,902 |
| INDONESIA | 1,090 |
| IRAN, ISLAMIC REPUBLIC OF IRELAND | 28 30 |
| ISLE OF MAN | 46 |
| ISRAEL | 25 |
| ITALY | 718 |
| JAMAICA | 79 |
| JAPAN | 388 |
| JERSEY | 25 |
| JORDAN | 474 |
| KAZAKHSTAN | 8 |
| KENYA | 227 |
| KOREA, REPUBLIC OF | 359 |
| KUWAIT | 202 |
| LAO PEOPLE'S DEMOCRATIC LATVIA | 19 |
| LATVIA | 80 |

| LEBANON 173 LESOTHO 1115 LITHUANIA 59 LUXEMBOURG 129 MACAO 15 MACEDONIA, THE FORMER YUGOSLAV REPUBLIC OF MALAWI 20 MALAYSIA 938 MALTA 54 MAURITIUS 20 MEXICO (5) 3,018 MONACO 33 MONGOLIA 17 MOROCCO 48 MOZAMBIQUE 29 MYANMAR 33 NAMIBIA 12 NEPAL 44 NETHERLANDS (4) 3,479 NEW ZEALAND 120 NICARAGUA 6 NIGERIA 38 NORWAY 865 OMAN 1110 PAKISTAN 29 PALESTINIAN TERRITORY, OCCUPIED 91 PANAMA 67 PERU 143 PHILIPPINES 562 POLAND 931 PORTUGAL 219 QATAR 319 ROMANIA 33 ROMANIA 82 RUSSIAN FEDERATION 180 RWANDA 53 SAUDI ARABIA 334 SENEGAL 22 SERBIA 59 SINGAPORE 1,107 SINT MAARTEN (DUTCH) 20 SLOVAKIA 104 SLOVENIA 101 SOUTH AFRICA 57 SPAIN (8) 2,297 SRI LANKA 46 SUDAN 16 SWAZILAND 23 SWEDEN 1,243 SWITZERLAND 23 TANZANIA 23 SWEDEN 1,243 SWITZERLAND 23 TANZANIA 388 TANZANIA, UNITED REPUBLIC OF 152 THAILAND 833 TOGO 36 TUNISIA 22 | 115 59 129 15 16GOSLAV 41 20 938 54 20 3,018 33 17 48 29 33 12 44 3,479 120 6 38 865 110 29 6 38 865 110 29 6 7 143 562 931 219 319 82 1 180 53 334 22 59 1,107 | LESOTHO LITHUANIA LUXEMBOURG MACAO MACEDONIA, THE FORMER YUGOSLAN REPUBLIC OF MALAWI MALAYSIA MALTA MAURITIUS MEXICO (5) MONACO MONGOLIA MOROCCO MOZAMBIQUE MYANMAR NAMIBIA NEPAL NETHERLANDS (4) NEW ZEALAND NICARAGUA NIGERIA NORWAY OMAN PAKISTAN PALESTINIAN TERRITORY, OCCUPIED PANAMA PERU |
|--|---|---|
| LESOTHO LITHUANIA LITHUANIA LITHUANIA LUXEMBOURG MACAO MACAO MACAO MACEDONIA, THE FORMER YUGOSLAV REPUBLIC OF MALAWI MALAYSIA MALATA MAURITIUS MEXICO (5) MONACO MACEDONIA MONACO | 115 59 129 15 16GOSLAV 41 20 938 54 20 3,018 33 17 48 29 33 12 44 3,479 120 6 38 865 110 29 6 CUPIED 91 67 143 562 931 219 319 82 180 53 334 22 59 1,107 | LESOTHO LITHUANIA LUXEMBOURG MACAO MACEDONIA, THE FORMER YUGOSLAN REPUBLIC OF MALAWI MALAYSIA MALTA MAURITIUS MEXICO (5) MONACO MONGOLIA MOROCCO MOZAMBIQUE MYANMAR NAMIBIA NEPAL NETHERLANDS (4) NEW ZEALAND NICARAGUA NIGERIA NORWAY OMAN PAKISTAN PALESTINIAN TERRITORY, OCCUPIED PANAMA PERU |
| LESOTHO LITHUANIA LITHUANIA LITHUANIA LUXEMBOURG MACAO MACAO MACAO MACAO MACEDONIA, THE FORMER YUGOSLAV REPUBLIC OF MALAYSIA MALAYSIA MALAYSIA MALAYSIA MALAYSIA MAURITIUS MEXICO (5) MONACO MACO MONACO MACAMBIQUE MYANMAR MOROCCO MYANMAR MOROCLIA MOZAMBIQUE MYANMAR MOROCLIA MORAMBIA MEPAL METHERLANDS (4) MIGERIA MIGERIA MOROCO MIGERIA MOROCO MIGERIA MOROCO MICARAGUA MOROCO MICARAGUA MOROCO MOZAMBIQUE MYANMAR MOROCO MOZAMBIQUE MYANMAR MOROCO MOZAMBIQUE MYANMAR MOROCO MOZAMBIQUE MOZA | 115 59 129 15 16GOSLAV 41 20 938 54 20 3,018 33 17 48 29 33 12 44 3,479 120 6 38 865 110 29 6 CUPIED 91 67 143 562 931 219 319 82 180 53 334 22 59 1,107 | LESOTHO LITHUANIA LUXEMBOURG MACAO MACEDONIA, THE FORMER YUGOSLAN REPUBLIC OF MALAWI MALAYSIA MALTA MAURITIUS MEXICO (5) MONACO MONGOLIA MOROCCO MOZAMBIQUE MYANMAR NAMIBIA NEPAL NETHERLANDS (4) NEW ZEALAND NICARAGUA NIGERIA NORWAY OMAN PAKISTAN PALESTINIAN TERRITORY, OCCUPIED PANAMA PERU |
| LITHUANIA 59 LUXEMBOURG 129 MACAO 15 MACEDONIA, THE FORMER YUGOSLAV REPUBLIC OF MALAWI 20 MALAYSIA 938 MALTA 54 MAURITIUS 20 MEXICO (5) 3,018 MONACO 33 MONACO 33 MONGOLIA 17 MOROCCO 48 MOZAMBIQUE 29 MYANMAR 33 NAMIBIA 12 NEPAL 44 NETHERLANDS (4) 3,479 NEW ZEALAND 120 NICARAGUA 6 NIGERIA 38 NORWAY 865 OMAN 110 PAKISTAN 29 PALESTINIAN TERRITORY, OCCUPIED 91 PANAMA 67 PERU 143 PHILIPPINES 562 POLAND 931 PORTUGAL 219 QATAR 319 ROMANIA 82 RUSSIAN FEDERATION 180 RWANDA 53 SAUDI ARABIA 334 SENEGAL 22 SERBIA 59 SINGAPORE 1,107 SINT MAARTEN (DUTCH) 20 SLOVAKIA 104 SLOVENIA 16 SWAZILAND 23 SWEDEN 1,243 SWITZERLAND 120 SWAZILAND 23 SWEDEN 1,243 SWITZERLAND 10 SASAUTITED REPUBLIC OF 152 THAILAND 383 TOGO 36 TUNISIA 22 | 59 129 15 16GOSLAV 41 20 938 54 20 3,018 33 17 48 29 33 12 44 3,479 120 6 38 865 110 29 6CUPIED 91 67 143 562 931 219 319 82 180 53 334 22 59 1,107 | LITHUANIA LUXEMBOURG MACAO MACEDONIA, THE FORMER YUGOSLAY REPUBLIC OF MALAWI MALAYSIA MALTA MAURITIUS MEXICO (5) MONACO MONGOLIA MOROCCO MOZAMBIQUE MYANMAR NAMIBIA NEPAL NETHERLANDS (4) NEW ZEALAND NICARAGUA NIGERIA NORWAY OMAN PAKISTAN PALESTINIAN TERRITORY, OCCUPIED PANAMA PERU |
| LUXEMBOURG 129 MACAO | 129 15 16OSLAV 41 20 938 54 20 3,018 33 17 48 29 33 12 44 3,479 120 6 38 865 110 29 100 100 100 100 100 100 100 100 100 10 | LUXEMBOURG MACAO MACEDONIA, THE FORMER YUGOSLAY REPUBLIC OF MALAWI MALAYSIA MALTA MAURITIUS MEXICO (5) MONACO MONGOLIA MOROCCO MOZAMBIQUE MYANMAR NAMIBIA NEPAL NETHERLANDS (4) NEW ZEALAND NICARAGUA NIGERIA NORWAY OMAN PAKISTAN PALESTINIAN TERRITORY, OCCUPIED PANAMA PERU |
| MACEDONIA, THE FORMER YUGOSLAV REPUBLIC OF 41 MALAWI 20 MALAWI 20 MALAYSIA 938 MALTA 54 MAURITIUS 20 MEXICO (5) 3,018 MONACO 33 MONGOLIA 17 MOROCCO 48 MOZAMBIQUE 29 MYANMAR 33 NAMIBIA 12 NEPAL 44 NETHERLANDS (4) 3,479 NEW ZEALAND 120 NICARAGUA 6 NIGERIA 38 NORWAY 865 OMAN 110 PAKISTAN 29 PALESTINIAN TERRITORY, OCCUPIED 91 PANAMA 67 PERU 143 PHILIPPINES 562 POLAND 931 PORTUGAL 219 QATAR 319 ROMANIA 82 RUSSIAN FEDERATION 180 RUSIAN | 15 IGOSLAV 41 20 938 54 20 3,018 33 17 48 29 33 12 44 3,479 120 6 38 865 110 29 ICUPIED 91 67 143 562 931 219 319 82 180 53 334 22 59 1,107 | MACAO MACEDONIA, THE FORMER YUGOSLAY REPUBLIC OF MALAWI MALAYSIA MALTA MAURITIUS MEXICO (5) MONACO MONGOLIA MOROCCO MOZAMBIQUE MYANMAR NAMIBIA NEPAL NETHERLANDS (4) NEW ZEALAND NICARAGUA NIGERIA NORWAY OMAN PAKISTAN PALESTINIAN TERRITORY, OCCUPIED PANAMA PERU |
| MACEDONIA, THE FORMER YUGOSLAV REPUBLIC OF MALAWI 20 MALAWI 938 MALAYSIA 938 MALTA 54 MAURITIUS 20 MEXICO (5) 3,018 MONACO 33 MONGOLIA 17 MOROCCO 48 MOZAMBIQUE 29 MYANMAR 33 NAMIBIA 12 NEPAL 44 NETHERLANDS (4) 3,479 NEW ZEALAND 120 NICARAGUA 6 NIGERIA 38 NORWAY 865 OMAN 110 PAKISTAN 29 PALESTINIAN TERRITORY, OCCUPIED 91 PANAMA 67 PERU 143 PHILIPPINES 562 POLAND 931 PORTUGAL 219 QATAR 319 ROMANIA 82 RUSSIAN FEDERATION 180 RWANDA 53 SAUDI ARABIA 334 SENEGAL 22 SERBIA 59 SINGAPORE 1,107 SINT MAARTEN (DUTCH) 20 SLOVAKIA 101 SOUTH AFRICA 57 SPAIN (8) 2,297 SRI LANKA 46 SUDAN 16 SWAZILAND 23 SWEDEN 1,243 SWITZERLAND 101 SAU TITORO 152 THAILAND 1833 TOGO 36 TUNISIA 22 | GOSLAV 41 20 938 54 20 3,018 33 17 48 29 33 12 44 3,479 120 6 38 865 110 29 CUPIED 91 67 143 562 931 219 319 82 180 53 334 22 59 1,107 | MACEDONIA, THE FORMER YUGOSLAY REPUBLIC OF MALAWI MALAYSIA MALTA MAURITIUS MEXICO (5) MONACO MONGOLIA MOROCCO MOZAMBIQUE MYANMAR NAMIBIA NEPAL NETHERLANDS (4) NEW ZEALAND NICARAGUA NIGERIA NORWAY OMAN PAKISTAN PALESTINIAN TERRITORY, OCCUPIED PANAMA PERU |
| REPUBLIC OF MALAWI MALAWI MALAYSIA MALTA MAURITIUS D MEXICO (5) MEXICO (5) MONACO MEXICO MONACO MEXICO MONACO MONACO MONACO MALAWII MOROCCO MEXICO MOROCCO MEXICO MOROCCO MEXICO MOROCCO MOROC | 41 20 938 54 20 3,018 33 17 48 29 33 12 44 3,479 120 6 38 865 110 29 5CUPIED 91 67 143 562 931 219 319 82 180 53 334 22 59 1,107 | REPUBLIC OF MALAWI MALAYSIA MALTA MAURITIUS MEXICO (5) MONACO MONGOLIA MOROCCO MOZAMBIQUE MYANMAR NAMIBIA NEPAL NETHERLANDS (4) NEW ZEALAND NICARAGUA NIGERIA NORWAY OMAN PAKISTAN PALESTINIAN TERRITORY, OCCUPIED PANAMA PERU |
| MALAYSIA 938 MALTA 54 MAURITIUS 20 MEXICO (5) 3,018 MONACO 33 MONGOLIA 17 MOROCCO 48 MOZAMBIQUE 29 MYANMAR 33 NAMIBIA 12 NEPAL 44 NETHERLANDS (4) 3,479 NEW ZEALAND 120 NICARAGUA 6 NIGERIA 38 NORWAY 865 OMAN 110 PAKISTAN 29 PALESTINIAN TERRITORY, OCCUPIED 91 PANAMA 67 PERU 143 PHILIPPINES 562 POLAND 931 PORTUGAL 219 QATAR 319 ROMANIA 82 RUSSIAN FEDERATION 180 RWANDA 53 SAUDI ARABIA 334 SENEGAL 22 SERBIA 59 | 938 54 20 3,018 33 17 48 29 33 12 44 3,479 120 6 38 865 110 29 6CUPIED 91 67 143 562 931 219 319 82 1 180 53 334 22 59 1,107 | MALAYSIA MALTA MAURITIUS MEXICO (5) MONACO MONGOLIA MOROCCO MOZAMBIQUE MYANMAR NAMIBIA NEPAL NETHERLANDS (4) NEW ZEALAND NICARAGUA NIGERIA NORWAY OMAN PAKISTAN PALESTINIAN TERRITORY, OCCUPIED PANAMA PERU |
| MALTA 54 MAURITIUS 20 MEXICO (5) 3,018 MONACO 33 MONGOLIA 17 MOROCCO 48 MOZAMBIQUE 29 MYANMAR 33 NAMIBIA 12 NEPAL 44 NETHERLANDS (4) 3,479 NEW ZEALAND 120 NICARAGUA 6 NIGERIA 38 NORWAY 865 OMAN 110 PAKISTAN 29 PALESTINIAN TERRITORY, OCCUPIED 91 PANAMA 67 PERU 143 PHILIPPINES 562 POLAND 931 PORTUGAL 219 QATAR 319 ROMANIA 82 RUSSIAN FEDERATION 180 RWANDA 53 SAUDI ARABIA 334 SENEGAL 22 SERBIA 59 SINGAPORE 1,107 | 54 20 3,018 33 17 48 29 33 12 44 3,479 120 6 38 865 110 29 6CUPIED 91 67 143 562 931 219 319 82 180 53 334 22 59 1,107 | MALTA MAURITIUS MEXICO (5) MONACO MONGOLIA MOROCCO MOZAMBIQUE MYANMAR NAMIBIA NEPAL NETHERLANDS (4) NEW ZEALAND NICARAGUA NIGERIA NORWAY OMAN PAKISTAN PALESTINIAN TERRITORY, OCCUPIED PANAMA PERU |
| MAURITIUS 20 MEXICO (5) 3,018 MONACO 33 MONGOLIA 17 MOROCCO 48 MOZAMBIQUE 29 MYANMAR 33 NAMIBIA 12 NEPAL 44 NETHERLANDS (4) 3,479 NEW ZEALAND 120 NICARAGUA 6 PALESTINIAN TERRITORY, OCCUPIED 91 PANAMA 67 PERU 143 PHILIPPINES 562 POLAND 931 | 20 3,018 33 17 48 29 33 12 44 3,479 120 6 38 865 110 29 CUPIED 91 67 143 562 931 219 319 319 82 180 53 334 22 59 1,107 | MAURITIUS MEXICO (5) MONACO MONGOLIA MOROCCO MOZAMBIQUE MYANMAR NAMIBIA NEPAL NETHERLANDS (4) NEW ZEALAND NICARAGUA NIGERIA NORWAY OMAN PAKISTAN PALESTINIAN TERRITORY, OCCUPIED PANAMA PERU |
| MEXICO (5) 3,018 MONACO 33 MONGOLIA 17 MOROCCO 48 MOZAMBIQUE 29 MYANMAR 33 NAMIBIA 12 NEPAL 44 NETHERLANDS (4) 3,479 NEW ZEALAND 120 NICARAGUA 6 NIGERIA 38 NORWAY 865 OMAN 110 PAKISTAN 29 PALESTINIAN TERRITORY, OCCUPIED 91 PANAMA 67 PERU 143 PHILIPPINES 562 POLAND 931 PORTUGAL 219 QATAR 319 ROMANIA 82 RUSSIAN FEDERATION 180 RWANDA 53 SAUDI ARABIA 334 SENEGAL 22 SERBIA 59 SINGAPORE 1,107 SINT MAARTEN (DUTCH) 20 SUOTH AFRICA | 3,018 33 17 48 29 33 12 44 3,479 120 6 38 865 110 29 CUPIED 91 67 143 562 931 219 319 82 4 180 53 334 22 59 1,107 | MEXICO (5) MONACO MONGOLIA MOROCCO MOZAMBIQUE MYANMAR NAMIBIA NEPAL NETHERLANDS (4) NEW ZEALAND NICARAGUA NIGERIA NORWAY OMAN PAKISTAN PALESTINIAN TERRITORY, OCCUPIED PANAMA PERU |
| MONACO 33 MONGOLIA 17 MOROCCO 48 MOZAMBIQUE 29 MYANMAR 33 NAMIBIA 12 NEPAL 44 NETHERLANDS (4) 3,479 NEW ZEALAND 120 NICARAGUA 6 PALESTINIAN TERRITORY, OCCUPIED 91 PANAMA 67 PERU 143 PHILIPPINES 562 POLAND 931 PORTUGAL 219 QATAR 319 ROMANIA 82 RUSSIAN FEDERATION 180 RWANDA 53 | 33 17 48 29 33 12 44 3,479 120 6 38 865 110 29 CUPIED 91 67 143 562 931 219 319 82 4 180 53 334 22 59 1,107 | MONACO MONGOLIA MOROCCO MOZAMBIQUE MYANMAR NAMIBIA NEPAL NETHERLANDS (4) NEW ZEALAND NICARAGUA NIGERIA NORWAY OMAN PAKISTAN PALESTINIAN TERRITORY, OCCUPIED PANAMA PERU |
| MONGOLIA 17 MOROCCO 48 MOZAMBIQUE 29 MYANMAR 33 NAMIBIA 12 NEPAL 44 NETHERLANDS (4) 3,479 NEW ZEALAND 120 NICARAGUA 6 NIGERIA 38 NORWAY 865 OMAN 110 PAKISTAN 29 PALESTINIAN TERRITORY, OCCUPIED 91 PANAMA 67 PERU 143 PHILIPPINES 562 POLAND 931 PORTUGAL 219 QATAR 319 ROMANIA 82 RUSSIAN FEDERATION 180 RWANDA 53 SAUDI ARABIA 334 SENEGAL 22 SERBIA 59 SINGAPORE 1,107 SINT MAARTEN (DUTCH) 20 SLOVAKIA 104 SUDAN 16 SWAZILAND < | 17 48 29 33 12 44 3,479 120 6 38 865 110 29 CUPIED 91 67 143 562 931 219 319 82 4 180 53 334 22 59 1,107 | MONGOLIA MOROCCO MOZAMBIQUE MYANMAR NAMIBIA NEPAL NETHERLANDS (4) NEW ZEALAND NICARAGUA NIGERIA NORWAY OMAN PAKISTAN PALESTINIAN TERRITORY, OCCUPIED PANAMA PERU |
| MOROCCO 48 MOZAMBIQUE 29 MYANMAR 33 NAMIBIA 12 NEPAL 44 NETHERLANDS (4) 3,479 NEW ZEALAND 120 NICARAGUA 6 NIGERIA 38 NORWAY 865 OMAN 110 PAKISTAN 29 PALESTINIAN TERRITORY, OCCUPIED 91 PANAMA 67 PERU 143 PHILIPPINES 562 POLAND 931 PORTUGAL 219 QATAR 319 ROMANIA 82 RUSSIAN FEDERATION 180 RWANDA 53 SAUDI ARABIA 334 SENEGAL 22 SERBIA 59 SINGAPORE 1,107 SINT MAARTEN (DUTCH) 20 SLOVAKIA 104 SLOVENIA 101 SOUTH AFRICA 57 SPAIN (8) | 48 29 33 12 44 3,479 120 6 38 865 110 29 6CUPIED 91 67 143 562 931 219 319 82 180 53 334 22 59 1,107 | MOROCCO MOZAMBIQUE MYANMAR NAMIBIA NEPAL NETHERLANDS (4) NEW ZEALAND NICARAGUA NIGERIA NORWAY OMAN PAKISTAN PALESTINIAN TERRITORY, OCCUPIED PANAMA PERU |
| MOZAMBIQUE 29 MYANMAR 33 NAMIBIA 12 NEPAL 44 NETHERLANDS (4) 3,479 NEW ZEALAND 120 NICARAGUA 6 NIGERIA 38 NORWAY 865 OMAN 110 PAKISTAN 29 PALESTINIAN TERRITORY, OCCUPIED 91 PANAMA 67 PERU 143 PHILIPPINES 562 POLAND 931 PORTUGAL 219 QATAR 319 ROMANIA 82 RUSSIAN FEDERATION 180 RWANDA 53 SAUDI ARABIA 334 SENEGAL 22 SERBIA 59 SINGAPORE 1,107 SINT MARATEN (DUTCH) 20 SLOVAKIA 104 SLOVENIA 101 SOUTH AFRICA 57 SPAIN (8) 2,297 SRI LANKA </td <td>29 33 12 44 3,479 120 6 38 865 110 29 6CUPIED 91 67 143 562 931 219 319 82 1 180 53 334 22 59 1,107</td> <td>MOZAMBIQUE MYANMAR NAMIBIA NEPAL NETHERLANDS (4) NEW ZEALAND NICARAGUA NIGERIA NORWAY OMAN PAKISTAN PALESTINIAN TERRITORY, OCCUPIED PANAMA PERU</td> | 29 33 12 44 3,479 120 6 38 865 110 29 6CUPIED 91 67 143 562 931 219 319 82 1 180 53 334 22 59 1,107 | MOZAMBIQUE MYANMAR NAMIBIA NEPAL NETHERLANDS (4) NEW ZEALAND NICARAGUA NIGERIA NORWAY OMAN PAKISTAN PALESTINIAN TERRITORY, OCCUPIED PANAMA PERU |
| MYANMAR 33 NAMIBIA 12 NEPAL 44 NETHERLANDS (4) 3,479 NEW ZEALAND 120 NICARAGUA 6 NIGERIA 38 NORWAY 865 OMAN 110 PAKISTAN 29 PALESTINIAN TERRITORY, OCCUPIED 91 PANAMA 67 PERU 143 PHILIPPINES 562 POLAND 931 PORTUGAL 219 OATAR 319 ROMANIA 82 RUSSIAN FEDERATION 180 RWANDA 53 SAUDI ARABIA 334 SENEGAL 22 SERBIA 59 SINGAPORE 1,107 SINT MARTEN (DUTCH) 20 SLOVAKIA 104 SLOVENIA 101 SOUTH AFRICA 57 SPAIN (8) 2,297 SRI LANKA 46 SUDAN | 33 12 44 3,479 120 6 38 865 110 29 6CUPIED 91 67 143 562 931 219 319 82 1 180 53 334 22 59 1,107 | MYANMAR NAMIBIA NEPAL NETHERLANDS (4) NEW ZEALAND NICARAGUA NIGERIA NORWAY OMAN PAKISTAN PALESTINIAN TERRITORY, OCCUPIED PANAMA PERU |
| NAMIBIA 12 NEPAL 44 NETHERLANDS (4) 3,479 NEW ZEALAND 120 NICARAGUA 6 NIGERIA 38 NORWAY 865 OMAN 110 PAKISTAN 29 PALESTINIAN TERRITORY, OCCUPIED 91 PANAMA 67 PERU 143 PHILIPPINES 562 POLAND 931 PORTUGAL 219 QATAR 319 ROMANIA 82 RUSSIAN FEDERATION 180 RWANDA 53 SAUDI ARABIA 334 SENEGAL 22 SERBIA 59 SINGAPORE 1,107 SINT MARTEN (DUTCH) 20 SLOVAKIA 104 SLOVENIA 101 SOUTH AFRICA 57 SPAIN (8) 2,297 SRI LANKA 46 SUDAN 16 SWAZILAND (10)< | 12 44 3,479 120 6 38 865 1110 29 6CUPIED 91 67 143 562 931 219 319 82 180 53 334 22 59 1,107 | NAMIBIA NEPAL NETHERLANDS (4) NEW ZEALAND NICARAGUA NIGERIA NORWAY OMAN PAKISTAN PALESTINIAN TERRITORY, OCCUPIED PANAMA PERU |
| NEPAL 44 NETHERLANDS (4) 3,479 NEW ZEALAND 120 NICARAGUA 6 NIGERIA 38 NORWAY 865 OMAN 110 PAKISTAN 29 PALESTINIAN TERRITORY, OCCUPIED 91 PANAMA 67 PERU 143 PHILIPPINES 562 POLAND 931 PORTUGAL 219 QATAR 319 ROMANIA 82 RUSSIAN FEDERATION 180 RWANDA 53 SAUDI ARABIA 334 SENEGAL 22 SERBIA 59 SINGAPORE 1,107 SINT MARTEN (DUTCH) 20 SLOVAKIA 104 SLOVENIA 101 SOUTH AFRICA 57 SPAIN (8) 2,297 SRI LANKA 46 SUDAN 16 SWAZILAND 23 SWEDEN | 44 3,479 120 6 38 865 110 29 6CUPIED 91 67 143 562 931 219 319 82 4 180 53 334 22 59 1,107 | NEPAL NETHERLANDS (4) NEW ZEALAND NICARAGUA NIGERIA NORWAY OMAN PAKISTAN PALESTINIAN TERRITORY, OCCUPIED PANAMA PERU |
| NETHERLANDS (4) 3,479 NEW ZEALAND 120 NICARAGUA 6 NIGERIA 38 NORWAY 865 OMAN 110 PAKISTAN 29 PALESTINIAN TERRITORY, OCCUPIED 91 PANAMA 67 PERU 143 PHILIPPINES 562 POLAND 931 PORTUGAL 219 QATAR 319 ROMANIA 82 RUSSIAN FEDERATION 180 RWANDA 53 SAUDI ARABIA 334 SENEGAL 22 SERBIA 59 SINGAPORE 1,107 SINT MAARTEN (DUTCH) 20 SLOVAKIA 104 SLOVENIA 101 SOUTH AFRICA 57 SPAIN (8) 2,297 SRI LANKA 46 SUDAN 16 SWAZILAND 23 SWEDEN 1,243 SWITZERL | 3,479 120 6 38 865 110 29 CUPIED 91 67 143 562 931 219 319 82 180 53 334 22 59 1,107 | NETHERLANDS (4) NEW ZEALAND NICARAGUA NIGERIA NORWAY OMAN PAKISTAN PALESTINIAN TERRITORY, OCCUPIED PANAMA PERU |
| NEW ZEALAND 120 NICARAGUA 6 NIGERIA 38 NORWAY 865 OMAN 110 PAKISTAN 29 PALESTINIAN TERRITORY, OCCUPIED 91 PANAMA 67 PERU 143 PHILIPPINES 562 POLAND 931 PORTUGAL 219 QATAR 319 ROMANIA 82 RUSSIAN FEDERATION 180 RWANDA 53 SAUDI ARABIA 334 SENEGAL 22 SERBIA 59 SINGAPORE 1,107 SINT MAARTEN (DUTCH) 20 SLOVAKIA 104 SLOVENIA 101 SOUTH AFRICA 57 SPAIN (8) 2,297 SRI LANKA 46 SUDAN 16 SWAZILAND 23 SWEDEN 1,243 SWITZERLAND (10) 1,517 TAIWAN< | 120 6 38 865 110 29 CUPIED 91 67 143 562 931 219 319 82 4 180 53 334 22 59 1,107 | NEW ZEALAND NICARAGUA NIGERIA NORWAY OMAN PAKISTAN PALESTINIAN TERRITORY, OCCUPIED PANAMA PERU |
| NICARAGUA 6 NIGERIA 38 NORWAY 865 OMAN 110 PAKISTAN 29 PALESTINIAN TERRITORY, OCCUPIED 91 PANAMA 67 PERU 143 PHILIPPINES 562 POLAND 931 PORTUGAL 219 QATAR 319 ROMANIA 82 RUSSIAN FEDERATION 180 RWANDA 53 SAUDI ARABIA 334 SENEGAL 22 SERBIA 59 SINGAPORE 1,107 SINT MAARTEN (DUTCH) 20 SLOVAKIA 104 SLOVENIA 101 SOUTH AFRICA 57 SPAIN (8) 2,297 SRI LANKA 46 SUDAN 16 SWAZILAND 23 SWEDEN 1,243 SWITZERLAND (10) 1,517 TAIWAN 388 TANZANIA, UN | 6 38 865 110 29 CUPIED 91 67 143 562 931 219 319 82 180 53 334 22 59 1,107 | NICARAGUA NIGERIA NORWAY OMAN PAKISTAN PALESTINIAN TERRITORY, OCCUPIED PANAMA PERU |
| NIGERIA 38 NORWAY 865 OMAN 110 PAKISTAN 29 PALESTINIAN TERRITORY, OCCUPIED 91 PANAMA 67 PERU 143 PHILIPPINES 562 POLAND 931 PORTUGAL 219 QATAR 319 ROMANIA 82 RUSSIAN FEDERATION 180 RWANDA 53 SAUDI ARABIA 334 SENEGAL 22 SERBIA 59 SINGAPORE 1,107 SINT MAARTEN (DUTCH) 20 SLOVAKIA 104 SLOVAKIA 104 SLOVENIA 101 SOUTH AFRICA 57 SPAIN (8) 2,297 SRI LANKA 46 SWAZILAND 23 SWEDEN 1,243 SWITZERLAND (10) 1,517 TAIWAN 388 TANZANIA, UNITED REPUBLIC OF 152 | 38 865 110 29 CCUPIED 91 67 143 562 931 219 319 82 4 180 53 334 22 59 1,107 | NIGERIA NORWAY OMAN PAKISTAN PALESTINIAN TERRITORY, OCCUPIED PANAMA PERU |
| NORWAY 865 OMAN 110 PAKISTAN 29 PALESTINIAN TERRITORY, OCCUPIED 91 PANAMA 67 PERU 143 PHILIPPINES 562 POLAND 931 PORTUGAL 219 QATAR 319 ROMANIA 82 RUSSIAN FEDERATION 180 RWANDA 53 SAUDI ARABIA 334 SENEGAL 22 SERBIA 59 SINGAPORE 1,107 SINT MAARTEN (DUTCH) 20 SLOVAKIA 104 SLOVAKIA 104 SLOVENIA 101 SOUTH AFRICA 57 SPAIN (8) 2,297 SRI LANKA 46 SUDAN 16 SWAZILAND 23 SWEDEN 1,243 SWITZERLAND (10) 1,517 TAIWAN 388 TANZANIA, UNITED REPUBLIC OF 152 | 865 110 29 CUPIED 91 67 143 562 931 219 319 82 N 180 53 334 22 59 1,107 | NORWAY OMAN PAKISTAN PALESTINIAN TERRITORY, OCCUPIED PANAMA PERU |
| OMAN 110 PAKISTAN 29 PALESTINIAN TERRITORY, OCCUPIED 91 PANAMA 67 PERU 143 PHILIPPINES 562 POLAND 931 PORTUGAL 219 QATAR 319 ROMANIA 82 RUSSIAN FEDERATION 180 RWANDA 53 SAUDI ARABIA 334 SENEGAL 22 SERBIA 59 SINGAPORE 1,107 SINT MARRTEN (DUTCH) 20 SLOVAKIA 104 SLOVENIA 101 SOUTH AFRICA 57 SPAIN (8) 2,297 SRI LANKA 46 SUDAN 16 SWAZILAND 23 SWEDEN 1,243 SWITZERLAND (10) 1,517 TAIWAN 388 TANZANIA, UNITED REPUBLIC OF 152 THAILAND 833 TOGO 36 | 110 29 30 CUPIED 91 67 143 562 931 219 319 82 N 180 53 334 22 59 1,107 | OMAN PAKISTAN PALESTINIAN TERRITORY, OCCUPIED PANAMA PERU |
| PAKISTAN 29 PALESTINIAN TERRITORY, OCCUPIED 91 PANAMA 67 PERU 143 PHILIPPINES 562 POLAND 931 PORTUGAL 219 QATAR 319 ROMANIA 82 RUSSIAN FEDERATION 180 RWANDA 53 SAUDI ARABIA 334 SENEGAL 22 SERBIA 59 SINGAPORE 1,107 SINT MARTEN (DUTCH) 20 SLOVAKIA 104 SLOVENIA 101 SOUTH AFRICA 57 SPAIN (8) 2,297 SRI LANKA 46 SUDAN 16 SWAZILAND 23 SWEDEN 1,243 SWITZERLAND (10) 1,517 TAIWAN 388 TANZANIA, UNITED REPUBLIC OF 152 THAILAND 83 TOGO 36 TUNISIA 22 | 29 CCUPIED 91 67 143 562 931 219 319 82 180 53 334 22 59 1,107 | PAKISTAN PALESTINIAN TERRITORY, OCCUPIED PANAMA PERU |
| PALESTINIAN TERRITORY, OCCUPIED 91 PANAMA 67 PERU 143 PHILIPPINES 562 POLAND 931 PORTUGAL 219 QATAR 319 ROMANIA 82 RUSSIAN FEDERATION 180 RWANDA 53 SAUDI ARABIA 334 SENEGAL 22 SERBIA 59 SINGAPORE 1,107 SINT MARTEN (DUTCH) 20 SLOVAKIA 104 SLOVENIA 101 SOUTH AFRICA 57 SPAIN (8) 2,297 SRI LANKA 46 SUDAN 16 SWAZILAND 23 SWEDEN 1,243 SWITZERLAND (10) 1,517 TAIWAN 388 TANZANIA, UNITED REPUBLIC OF 152 THAILAND 833 TOGO 36 TUNISIA 22 | CUPIED 91 67 143 562 931 219 319 82 1 180 53 334 22 59 | PALESTINIAN TERRITORY, OCCUPIED PANAMA PERU |
| PANAMA 67 PERU 143 PHILIPPINES 562 POLAND 931 PORTUGAL 219 QATAR 319 ROMANIA 82 RUSSIAN FEDERATION 180 RWANDA 53 SAUDI ARABIA 334 SENEGAL 22 SERBIA 59 SINGAPORE 1,107 SINT MARTEN (DUTCH) 20 SLOVAKIA 104 SLOVENIA 101 SOUTH AFRICA 57 SPAIN (8) 2,297 SRI LANKA 46 SUDAN 16 SWAZILAND 23 SWEDEN 1,243 SWITZERLAND (10) 1,517 TAIWAN 388 TANZANIA, UNITED REPUBLIC OF 152 THAILAND 833 TOGO 36 TUNISIA 22 | 67 143 562 931 219 319 82 1 180 53 334 22 59 | PANAMA PERU |
| PERU 143 PHILIPPINES 562 POLAND 931 PORTUGAL 219 QATAR 319 ROMANIA 82 RUSSIAN FEDERATION 180 RWANDA 53 SAUDI ARABIA 334 SENEGAL 22 SERBIA 59 SINGAPORE 1,107 SINT MAARTEN (DUTCH) 20 SLOVAKIA 104 SLOVENIA 101 SOUTH AFRICA 57 SPAIN (8) 2,297 SRI LANKA 46 SUDAN 16 SWAZILAND 23 SWEDEN 1,243 SWITZERLAND (10) 1,517 TAIWAN 388 TANZANIA, UNITED REPUBLIC OF 152 THAILAND 833 TOGO 36 TUNISIA 1919 | 143 562 931 219 319 82 180 53 334 22 59 1,107 | PERU |
| PHILIPPINES 562 POLAND 931 PORTUGAL 219 QATAR 319 ROMANIA 82 RUSSIAN FEDERATION 180 RWANDA 53 SAUDI ARABIA 334 SENEGAL 22 SERBIA 59 SINGAPORE 1,107 SINT MAARTEN (DUTCH) 20 SLOVAKIA 104 SLOVENIA 101 SOUTH AFRICA 57 SPAIN (8) 2,297 SRI LANKA 46 SUDAN 16 SWAZILAND 23 SWEDEN 1,243 SWITZERLAND (10) 1,517 TAIWAN 388 TANZANIA, UNITED REPUBLIC OF 152 THAILAND 833 TOGO 36 TUNISIA 22 | 562 931 219 319 82 4 180 53 334 22 59 1,107 | |
| POLAND 931 PORTUGAL 219 QATAR 319 ROMANIA 82 RUSSIAN FEDERATION 180 RWANDA 53 SAUDI ARABIA 334 SENEGAL 22 SERBIA 59 SINGAPORE 1,107 SINT MAARTEN (DUTCH) 20 SLOVAKIA 104 SLOVENIA 101 SOUTH AFRICA 57 SPAIN (8) 2,297 SRI LANKA 46 SUDAN 16 SWAZILAND 23 SWEDEN 1,243 SWITZERLAND 10,1517 TAIWAN 388 TANZANIA, UNITED REPUBLIC OF 152 THAILAND 833 TOGO 36 TUNISIA 22 | 931 219 319 82 N 180 53 334 22 59 | PHILIPPINES |
| PORTUGAL 219 QATAR 319 ROMANIA 82 RUSSIAN FEDERATION 180 RWANDA 53 SAUDI ARABIA 334 SENEGAL 22 SERBIA 59 SINGAPORE 1,107 SINT MAARTEN (DUTCH) 20 SLOVAKIA 104 SLOVENIA 101 SOUTH AFRICA 57 SPAIN (8) 2,297 SRI LANKA 46 SUDAN 16 SWAZILAND 23 SWEDEN 1,243 SWITZERLAND (10) 1,517 TAIWAN 388 TANZANIA, UNITED REPUBLIC OF 152 THAILAND 833 TOGO 36 TUNISIA 22 | 219 319 82 N 180 53 334 22 59 1,107 | |
| QATAR 319 ROMANIA 82 RUSSIAN FEDERATION 180 RWANDA 53 SAUDI ARABIA 334 SENEGAL 22 SERBIA 59 SINGAPORE 1,107 SINT MAARTEN (DUTCH) 20 SLOVAKIA 104 SLOVENIA 101 SOUTH AFRICA 57 SPAIN (8) 2,297 SRI LANKA 46 SUDAN 16 SWAZILAND 23 SWEDEN 1,243 SWITZERLAND (10) 1,517 TAIWAN 388 TANZANIA, UNITED REPUBLIC OF 152 THAILAND 833 TOGO 36 TUNISIA 22 | 319 82 N 180 53 334 22 59 1,107 | |
| ROMANIA 82 RUSSIAN FEDERATION 180 RWANDA 53 SAUDI ARABIA 334 SENEGAL 22 SERBIA 59 SINGAPORE 1,107 SINT MAARTEN (DUTCH) 20 SLOVAKIA 104 SLOVENIA 101 SOUTH AFRICA 57 SPAIN (8) 2,297 SRI LANKA 46 SUDAN 16 SWAZILAND 23 SWEDEN 1,243 SWITZERLAND (10) 1,517 TAIWAN 388 TANZANIA, UNITED REPUBLIC OF 152 THAILAND 833 TOGO 36 TUNISIA 22 | 82 N 180 53 334 22 59 1,107 | |
| RUSSIAN FEDERATION 180 RWANDA 53 SAUDI ARABIA 334 SENEGAL 22 SERBIA 59 SINGAPORE 1,107 SINT MAARTEN (DUTCH) 20 SLOVAKIA 104 SLOVENIA 101 SOUTH AFRICA 57 SPAIN (8) 2,297 SRI LANKA 46 SUDAN 16 SWAZILAND 23 SWEDEN 1,243 SWITZERLAND (10) 1,517 TAIWAN 388 TANZANIA, UNITED REPUBLIC OF 152 THAILAND 833 TOGO 36 TUNISIA 22 | N 180 53 334 22 59 1,107 | |
| RWANDA 53 SAUDI ARABIA 334 SENEGAL 22 SERBIA 59 SINGAPORE 1,107 SINT MAARTEN (DUTCH) 20 SLOVAKIA 104 SLOVENIA 101 SOUTH AFRICA 57 SPAIN (8) 2,297 SRI LANKA 46 SUDAN 16 SWAZILAND 23 SWEDEN 1,243 SWITZERLAND (10) 1,517 TAIWAN 388 TANZANIA, UNITED REPUBLIC OF 152 THAILAND 833 TOGO 36 TUNISIA 22 | 53 334 22 59 1,107 | |
| SAUDI ARABIA 334 SENEGAL 22 SERBIA 59 SINGAPORE 1,107 SINT MAARTEN (DUTCH) 20 SLOVAKIA 104 SLOVENIA 101 SOUTH AFRICA 57 SPAIN (8) 2,297 SRI LANKA 46 SUDAN 16 SWAZILAND 23 SWEDEN 1,243 SWITZERLAND (10) 1,517 TAIWAN 388 TANZANIA, UNITED REPUBLIC OF 152 THAILAND 833 TOGO 36 TUNISIA 22 | 334 22 59 1,107 | |
| SENEGAL 22 SERBIA 59 SINGAPORE 1,107 SINT MAARTEN (DUTCH) 20 SLOVAKIA 104 SLOVENIA 101 SOUTH AFRICA 57 SPAIN (8) 2,297 SRI LANKA 46 SUDAN 16 SWAZILAND 23 SWEDEN 1,243 SWITZERLAND (10) 1,517 TAIWAN 388 TANZANIA, UNITED REPUBLIC OF 152 THAILAND 833 TOGO 36 TUNISIA 22 | 22 59 1,107 | |
| SERBIA 59 SINGAPORE 1,107 SINT MAARTEN (DUTCH) 20 SLOVAKIA 104 SLOVENIA 101 SOUTH AFRICA 57 SPAIN (8) 2,297 SRI LANKA 46 SUDAN 16 SWAZILAND 23 SWEDEN 1,243 SWITZERLAND (10) 1,517 TAIWAN 388 TANZANIA, UNITED REPUBLIC OF 152 THAILAND 833 TOGO 36 TUNISIA 22 | 59 1,107 | |
| SINGAPORE 1,107 SINT MAARTEN (DUTCH) 20 SLOVAKIA 104 SLOVENIA 101 SOUTH AFRICA 57 SPAIN (8) 2,297 SRI LANKA 46 SUDAN 16 SWAZILAND 23 SWEDEN 1,243 SWITZERLAND (10) 1,517 TAIWAN 388 TANZANIA, UNITED REPUBLIC OF 152 THAILAND 833 TOGO 36 TUNISIA 22 | 1,107 | |
| SINT MAARTEN (DUTCH) 20 SLOVAKIA 104 SLOVENIA 101 SOUTH AFRICA 57 SPAIN (8) 2,297 SRI LANKA 46 SUDAN 16 SWAZILAND 23 SWEDEN 1,243 SWITZERLAND (10) 1,517 TAIWAN 388 TANZANIA, UNITED REPUBLIC OF 152 THAILAND 833 TOGO 36 TUNISIA 22 | | |
| SLOVAKIA 104 SLOVENIA 101 SOUTH AFRICA 57 SPAIN (8) 2,297 SRI LANKA 46 SUDAN 16 SWAZILAND 23 SWEDEN 1,243 SWITZERLAND (10) 1,517 TAIWAN 388 TANZANIA, UNITED REPUBLIC OF 152 THAILAND 833 TOGO 36 TUNISIA 22 | | |
| SLOVENIA 101 SOUTH AFRICA 57 SPAIN (8) 2,297 SRI LANKA 46 SUDAN 16 SWAZILAND 23 SWEDEN 1,243 SWITZERLAND (10) 1,517 TAIWAN 388 TANZANIA, UNITED REPUBLIC OF 152 THAILAND 833 TOGO 36 TUNISIA 22 | • | ` ' |
| SOUTH AFRICA 57 SPAIN (8) 2,297 SRI LANKA 46 SUDAN 16 SWAZILAND 23 SWEDEN 1,243 SWITZERLAND (10) 1,517 TAIWAN 388 TANZANIA, UNITED REPUBLIC OF 152 THAILAND 833 TOGO 36 TUNISIA 22 | | |
| SPAIN (8) 2,297 SRI LANKA 46 SUDAN 16 SWAZILAND 23 SWEDEN 1,243 SWITZERLAND (10) 1,517 TAIWAN 388 TANZANIA, UNITED REPUBLIC OF 152 THAILAND 833 TOGO 36 TUNISIA 22 | | |
| SRI LANKA 46 SUDAN 16 SWAZILAND 23 SWEDEN 1,243 SWITZERLAND (10) 1,517 TAIWAN 388 TANZANIA, UNITED REPUBLIC OF 152 THAILAND 833 TOGO 36 TUNISIA 22 | | |
| SUDAN 16 SWAZILAND 23 SWEDEN 1,243 SWITZERLAND (10) 1,517 TAIWAN 388 TANZANIA, UNITED REPUBLIC OF 152 THAILAND 833 TOGO 36 TUNISIA 22 | , | - (-) |
| SWAZILAND 23 SWEDEN 1,243 SWITZERLAND (10) 1,517 TAIWAN 388 TANZANIA, UNITED REPUBLIC OF 152 THAILAND 833 TOGO 36 TUNISIA 22 | | **** |
| SWEDEN 1,243 SWITZERLAND (10) 1,517 TAIWAN 388 TANZANIA, UNITED REPUBLIC OF 152 THAILAND 833 TOGO 36 TUNISIA 22 | | |
| SWITZERLAND (10) 1,517 TAIWAN 388 TANZANIA, UNITED REPUBLIC OF 152 THAILAND 833 TOGO 36 TUNISIA 22 | | |
| TAIWAN 388 TANZANIA, UNITED REPUBLIC OF 152 THAILAND 833 TOGO 36 TUNISIA 22 | | |
| TANZANIA, UNITED REPUBLIC OF 152 THAILAND 833 TOGO 36 TUNISIA 22 | | ` , |
| THAILAND 833 TOGO 36 TUNISIA 22 | | |
| TOGO 36 TUNISIA 22 | | |
| TUNISIA 22 | | |
| | | |
| TURKEY 706 | 706 | TURKEY |
| UGANDA 86 | | |
| UKRAINE 35 | | |
| UNITED ARAB EMIRATES 1,066 | | |
| UNITED KINGDOM (3) 4,770 | , | |
| UNITED STATES (1) 75,740 | | * * |
| URUGUAY 15 | | * * |
| UZBEKISTAN 28 | | |
| VENEZUELA 211 | | |
| VIETNAM 315 | | |
| VIRGIN ISLANDS, BRITISH 9 | | |
| VIRGIN ISLANDS, U.S. 14 | | VIETNAM |
| ZAMBIA 61 | | VIETNAM VIRGIN ISLANDS, BRITISH |
| 7IMR A R\A/E 37 | 37 | VIETNAM VIRGIN ISLANDS, BRITISH VIRGIN ISLANDS, U.S. |
| ZIIVIDADW E 37 | 137,330 | VIETNAM VIRGIN ISLANDS, BRITISH VIRGIN ISLANDS, U.S. |

Countries represented: 137
Top ten countries in brackets

Candidates Distributed by Number of Points

| | Diploma | a awarded | D | iploma not awarde | d | |
|--------------|-----------------|--------------------|-------------|-------------------|------------|------------|
| Total Dainta | | | Diploma Not | Percentage Not | Number of | Cumulative |
| Total Points | Diploma Awarded | Percentage Awarded | Awarded | Awarded | Candidates | Percentage |
| 0 | | | 57 | 0.1% | 57 | 0.1% |
| 1 | | | 0 | 0.0% | 0 | 0.1% |
| 2 | | | 4 | 0.0% | 4 | 0.1% |
| 3 | | | 6 | 0.0% | 6 | 0.1% |
| 4 | | | 11 | 0.0% | 11 | 0.1% |
| 5 | | | 25 | 0.0% | 25 | 0.2% |
| 6 | | | 24 | 0.0% | 24 | 0.2% |
| 7 | | | 19 | 0.0% | 19 | 0.2% |
| 8 | | | 27 | 0.0% | 27 | 0.3% |
| 9 | | | 38 | 0.1% | 38 | 0.3% |
| 10 | | | 52 | 0.1% | 52 | 0.4% |
| 11 | | | 78 | 0.1% | 78 | 0.5% |
| 12 | | | 115 | 0.2% | 115 | 0.7% |
| 13 | | | 160 | 0.2% | 160 | 0.9% |
| 14 | | | 227 | 0.3% | 227 | 1.2% |
| 15 | | | 250 | 0.4% | 250 | 1.6% |
| 16 | | | 377 | 0.6% | 377 | 2.2% |
| 17 | | | 537 | 0.8% | 537 | 3.0% |
| 18 | | | 614 | 0.9% | 614 | 3.9% |
| 19 | | | 838 | 1.2% | 838 | 5.1% |
| 20 | | | 1,164 | 1.7% | 1,164 | 6.8% |
| 21 | | | 1,540 | 2.3% | 1,540 | 9.1% |
| 22 | | | 1,892 | 2.8% | 1,892 | 11.9% |
| 23 | | | 2,177 | 3.2% | 2,177 | 15.2% |
| 24 | 1,543 | 2.3% | 1,298 | 1.9% | 2,841 | 19.4% |
| 25 | 2,124 | 3.1% | 998 | 1.5% | 3,122 | 24.0% |
| 26 | 2,787 | 4.1% | 734 | 1.1% | 3,521 | 29.2% |
| 27 | 3,322 | 4.9% | 485 | 0.7% | 3,807 | 34.9% |
| 28 | 3,915 | 5.8% | 65 | 0.1% | 3,980 | 40.8% |
| 29 | 4,028 | 6.0% | 37 | 0.1% | 4,065 | 46.8% |
| 30 | 4,088 | 6.1% | 39 | 0.1% | 4,127 | 52.9% |
| 31 | 3,995 | 5.9% | 15 | 0.0% | 4,010 | 58.8% |
| 32 | 3,874 | 5.7% | 15 | 0.0% | 3,889 | 64.6% |
| 33 | 3,652 | 5.4% | 11 | 0.0% | 3,663 | 70.0% |
| 34 | 3,434 | 5.1% | 5 | 0.0% | 3,439 | 75.1% |
| 35 | 3,136 | 4.6% | 0 | 0.0% | 3,136 | 79.8% |
| 36 | 2,763 | 4.1% | 3 | 0.0% | 2,766 | 83.9% |
| 37 | 2,473 | 3.7% | 1 | 0.0% | 2,474 | 87.5% |
| 38 | 2,059 | 3.1% | 1 | 0.0% | 2,060 | 90.6% |
| 39 | 1,750 | 2.6% | 0 | 0.0% | 1,750 | 93.2% |
| 40 | 1,439 | 2.1% | 0 | 0.0% | 1,439 | 95.3% |
| 41 | 1,170 | 1.7% | 1 | 0.0% | 1,171 | 97.0% |
| 42 | 836 | 1.2% | 0 | 0.0% | 836 | 98.3% |
| 43 | 570 | 0.8% | 0 | 0.0% | 570 | 99.1% |
| 44 | 386 | 0.6% | 0 | 0.0% | 386 | 99.7% |
| 45 | 208 | 0.3% | 0 | 0.0% | 208 | 100.0% |
| Total | 53,552 | 79.35% | 13,940 | 20.65% | 67,492 | 100% |

Results by Subjects

| | | | | | Percenta | ige of ca | ındidates | s awarde | ed grade | S | |
|----------------------|-------|----------------------|----------------------|----|----------|-----------------|-----------|----------|----------|-----------------|-------|
| Group 1 | Level | Number of Candidates | Mean Grade | 1 | 2 | 3 | 4 | 5 | 6 | 7 | Total |
| ALBANIA A LIT | SL | 13 | 7.0 | 0% | 0% | 0% | 0% | 0% | 0% | 100% | 100% |
| AMHARIC A LIT | HL | 15 | 6.3 | 0% | 0% | 0% | 0% | 7% | 60% | 33% | 100% |
| AMHARIC A LIT | SL | 25 | 6.6 | 0% | 0% | 0% | 0% | 8% | 28% | 64% | 100% |
| ARABIC A LAL | HL | 120 | 4.9 | 0% | 0% | 1% | 30% | 54% | 13% | 3% | 100% |
| ARABIC A LAL | SL | 211 | 4.9 | 0% | 0% | 2% | 29% | 41% | 27% | 0% | 100% |
| ARABIC A LIT | HL | 161 | 4.9 | 0% | 0% | 2% | 30% | 45% | 20% | 2% | 100% |
| ARABIC A LIT | SL | 280 | 5.0 | 0% | 1% | 6% | 24% | 35% | 28% | 6% | 100% |
| ARMENIA A LIT | SL | 17 | 6.0 | 0% | 0% | 0% | 6% | 29% | 24% | 41% | 100% |
| AZERBAI A LIT | HL | 10 | 6.5 | 0% | 0% | 0% | 0% | 0% | 50% | 50% | 100% |
| B/RUSIA A LIT | SL | - | - | - | - | - | - | - | - | - | - |
| BEMBA A LIT | SL | - | - | _ | _ | _ | _ | _ | _ | _ | _ |
| BENGALI A LIT | HL | - | - | - | _ | - | - | - | - | - | - |
| BENGALI A LIT | SL | 16 | 5.8 | 0% | 0% | 0% | 6% | 38% | 31% | 25% | 100% |
| | | | | | | | | | | | |
| BOSNIAN A LIT | HL | 74 | 5.4 | 0% | 0% | 0% | 12% | 46% | 36% | 5% - | 100% |
| BOSNIAN A LIT | SL | - | - | - | - | - | - | 70/ | - | | 4000/ |
| BULGARI A LIT | HL | 42 | 6.3 | 0% | 0% | 0% | 0% | 7% | 55% | 38% | 100% |
| BULGARI A LIT | SL | 24 | 6.0 | 0% | 0% | 0% | 4% | 25% | 42% | 29% | 100% |
| BURMESE A LIT | SL | - | - | - | - | - | - | - | - | - | 4000 |
| CATALAN A LIT | HL | 98 | 6.3 | 0% | 0% | 0% | 0% | 6% | 57% | 37% | 100% |
| CATALAN A LIT | SL | 25 | 6.3 | 0% | 0% | 0% | 0% | 16% | 40% | 44% | 100% |
| CHICHEW A LIT | SL | - | - | - | - | - | - | - | - | - | - |
| CHINESE A LAL | HL | 246 | 5.8 | 0% | 0% | 0% | 3% | 22% | 63% | 12% | 100% |
| CHINESE A LAL | SL | 526 | 5.6 | 0% | 0% | 1% | 7% | 30% | 52% | 10% | 100% |
| CHINESE A LIT | HL | 555 | 5.5 | 0% | 0% | 0% | 6% | 38% | 49% | 6% | 100% |
| CHINESE A LIT | SL | 878 | 5.5 | 0% | 0% | 1% | 9% | 36% | 46% | 8% | 100% |
| CROATIA A LIT | HL | 51 | 5.1 | 0% | 4% | 10% | 22% | 20% | 31% | 14% | 100% |
| CROATIA A LIT | SL | 14 | 4.6 | 0% | 21% | 7% | 7% | 36% | 7% | 21% | 100% |
| CZECH A LIT | HL | 81 | 5.2 | 0% | 0% | 2% | 15% | 53% | 20% | 10% | 100% |
| CZECH A LIT | SL | 16 | 5.8 | 0% | 0% | 0% | 19% | 13% | 44% | 25% | 100% |
| DANISH A LIT | HL | 158 | 5.7 | 0% | 0% | 1% | 2% | 34% | 50% | 13% | 100% |
| DANISH A LIT | SL | 104 | 6.0 | 0% | 0% | 0% | 5% | 22% | 44% | 29% | 100% |
| DHIVEHI A LIT | SL | - | - | - | - | - | - | - | - | - | - |
| DUTCH A LAL | HL | 110 | 5.3 | 0% | 0% | 0% | 15% | 42% | 37% | 5% | 100% |
| DUTCH A LAL | SL | 95 | 5.3 | 0% | 0% | 1% | 18% | 36% | 41% | 4% | 100% |
| DUTCH A LIT | HL | 36 | 5.1 | 0% | 0% | 3% | 19% | 44% | 31% | 3% | 100% |
| DUTCH A LIT | SL | 116 | 4.7 | 1% | 2% | 9% | 23% | 43% | 18% | 3% | 100% |
| DZONGKH A LIT | SL | - | - | - | - | - | - | - | - | - | - |
| ENGLISH A LAL | HL | (13,182) | (5.1) | 0% | 0% | 3% | 22% | 41% | 28% | <mark>6%</mark> | 100% |
| ENGLISH A LAL | SL | 8,671 | 5.2 | 0% | 0% | 2% | 19% | 42% | 32% | 5% | 100% |
| ENGLISH A LIT | HL | 41,545 | (<mark>4.8</mark>) | 0% | 0% | <mark>6%</mark> | 32% | 41% | 18% | 3% | 100% |
| ENGLISH A LIT | SL | 7,363 | (5.1) | 0% | 0% | 3% | 23% | 41% | 27% | 5% | 100% |
| ESTONIA A LIT | HL | 24 | 6.6 | 0% | 0% | 0% | 0% | 8% | 25% | 67% | 100% |
| ESTONIA A LIT | SL | 14 | 6.2 | 0% | 0% | 0% | 0% | 7% | 64% | 29% | 100% |
| FILIPIN A LIT | HL | - | - | - | - | - | - | - | - | - | - |
| FILIPIN A LIT | SL | 14 | 5.5 | 0% | 0% | 0% | 14% | 43% | 21% | 21% | 100% |
| FINNISH A LIT | HL | 143 | 5.4 | 0% | 0% | 1% | 13% | 42% | 29% | 15% | 100% |
| FINNISH A LIT | SL | 143 | 5.5 | 0% | 0% | 3% | 9% | 36% | 40% | 12% | 100% |
| FRENCH A LAL | HL | 310 | 5.5 | 0% | 0% | 0% | 15% | 35% | 37% | 13% | 100% |
| FRENCH A LAL | SL | 387 | 5.3 | 0% | 0% | 1% | 20% | 38% | 33% | 8% | 100% |
| FRENCH A LIT | HL | 443 | 5.4 | 0% | 0% | 1% | 14% | 42% | 33% | 10% | 100% |
| FRENCH A LIT | SL | 223 | 5.4 | | | 6% | | | | 10% | |
| GEORGIA A LIT | | | | 0% | 0% | | 16% | 38% | 28% | | 100% |
| | HL | 18 | 5.6 | 0% | 0% | 0% | 6% | 33% | 56% | 6% | 100% |
| GEORGIA A LIT | SL | - | - F.G | - | - | - | - 70/ | 220/ | - 4.40/ | 1.40/ | 1000/ |
| GERMAN A LAL | HL | 349 | 5.6 | 0% | 0% | 1% | 7% | 33% | 44% | 14% | 100% |
| GERMAN A LAL | SL | 283 | 5.4 | 0% | 0% | 1% | 11% | 37% | 43% | 7% | 100% |
| GERMAN A LIT | HL | 771 | 5.2 | 0% | 0% | 1% | 15% | 49% | 29% | 6% | 100% |

| | | | | ı | Percenta | ige of ca | ndidates | awarde | ed grade | S | |
|---------------|-------|----------------------|------------|-----|----------|-----------|----------|--------|----------|-------|---------|
| Group 1 | Level | Number of Candidates | Mean Grade | 1 | 2 | 3 | 4 | 5 | 6 | 7 | Total |
| GERMAN A LIT | SL | 312 | 5.2 | 0% | 0% | 4% | 22% | 31% | 29% | 13% | 100% |
| HEBREW A LIT | HL | - | - | - | - | - | - | - | - | - | - |
| HEBREW A LIT | SL | 37 | 6.5 | 0% | 0% | 0% | 3% | 5% | 27% | 65% | 100% |
| HINDI A LIT | HL | 14 | 6.4 | 0% | 0% | 0% | 0% | 0% | 64% | 36% | 100% |
| HINDI A LIT | SL | 68 | 6.6 | 0% | 0% | 0% | 0% | 3% | 31% | 66% | 100% |
| HUNGARI A LIT | HL | 17 | 6.1 | 0% | 0% | 0% | 6% | 18% | 41% | 35% | 100% |
| HUNGARI A LIT | SL | 32 | 6.1 | 0% | 0% | 0% | 0% | 22% | 44% | 34% | 100% |
| ICELAND A LIT | HL | - | - | - | - | - | - | - | - | - | - |
| ICELAND A LIT | SL | - | - | - | - | - | - | - | - | - | - |
| INDONES A LIT | HL | 230 | 5.0 | 0% | 0% | 1% | 27% | 47% | 22% | 3% | 100% |
| INDONES A LIT | SL | 246 | 5.0 | 0% | 0% | 2% | 26% | 50% | 20% | 3% | 100% |
| ITALIAN A LAL | HL | 43 | 6.3 | 0% | 0% | 0% | 0% | 7% | 53% | 40% | 100% |
| ITALIAN A LAL | SL | 41 | 6.1 | 0% | 0% | 0% | 0% | 15% | 59% | 27% | 100% |
| ITALIAN A LIT | HL | 217 | 5.0 | 0% | 0% | 2% | 31% | 41% | 20% | 6% | 100% |
| ITALIAN A LIT | SL | 135 | 5.0 | 0% | 0% | 7% | 28% | 30% | 22% | 12% | 100% |
| JAPANES A LAL | HL | 105 | 5.7 | 0% | 0% | 0% | 5% | 34% | 49% | 12% | 100% |
| JAPANES A LAL | SL | 70 | 5.7 | 0% | 0% | 0% | 6% | 33% | 43% | 19% | 100% |
| JAPANES A LIT | HL | 101 | 6.0 | 0% | 0% | 0% | 2% | 22% | 52% | 24% | 100% |
| JAPANES A LIT | SL | 91 | 5.8 | 0% | 0% | 1% | 9% | 26% | 32% | 32% | 100% |
| KHMER A LIT | HL | - | - | - | - | - | - | - | - | - | - |
| KHMER A LIT | SL | 17 | 6.0 | 0% | 0% | 0% | 0% | 24% | 53% | 24% | 100% |
| KINYARW A LIT | SL | - | - | - | - | - | - | - | - | - | - |
| KOREAN A LAL | HL | 67 | 6.1 | 0% | 0% | 0% | 0% | 18% | 54% | 28% | 100% |
| KOREAN A LAL | SL | 60 | 5.8 | 0% | 0% | 2% | 2% | 30% | 50% | 17% | 100% |
| KOREAN A LIT | HL | 279 | 5.8 | 0% | 0% | 0% | 4% | 26% | 53% | 17% | 100% |
| KOREAN A LIT | SL | 289 | 6.1 | 0% | 0% | 0% | 2% | 16% | 58% | 25% | 100% |
| KURDISH A LIT | HL | - | - | - | - | - | - | - | - | - | - |
| KURDISH A LIT | SL | - | - | - | - | - | - | - | - | - | - |
| LAO A LIT | HL | - | - | - | - | - | - | - | - | - | - |
| LAO A LIT | SL | - | - | - | - | - | - | - | - | - | - |
| LATVIAN A LIT | HL | 35 | 5.7 | 0% | 0% | 3% | 6% | 34% | 29% | 29% | 100% |
| LATVIAN A LIT | SL | - | - | - | - | - | - | - | - | - | - |
| LIT AND PERF | SL | 377 | 4.9 | 0% | 1% | 11% | 23% | 32% | 24% | 9% | 100% |
| LITHUAN A LIT | HL | 20 | 5.5 | 0% | 0% | 10% | 0% | 35% | 40% | 15% | 100% |
| LITHUAN A LIT | SL | 48 | 5.6 | 0% | 0% | 2% | 10% | 31% | 40% | 17% | 100% |
| MACEDON A LIT | HL | 38 | 7.0 | 0% | 0% | 0% | 0% | 0% | 3% | 97% | 100% |
| MACEDON A LIT | SL | - | - | - | - | - | - | - | - | - | - |
| MALAY A LIT | HL | - | - | - | - | - | - | - | - | - | - |
| MALAY A LIT | SL | 565 | 6.4 | 0% | 0% | 0% | 1% | 3% | 51% | 46% | 100% |
| MARATHI A LIT | SL | - | - | - | - | - | - | - | - | - | - |
| MOD. GR A LAL | HL | 35 | 6.1 | 0% | 0% | 0% | 0% | 17% | 54% | 29% | 100% |
| MOD. GR A LAL | SL | 73 | 6.0 | 0% | 0% | 0% | 3% | 19% | 55% | 23% | 100% |
| MOD. GR A LIT | HL | 224 | 5.0 | 0% | 1% | 8% | 25% | 29% | 30% | 6% | 100% |
| MOD. GR A LIT | SL | 224 | 4.8 | 0% | 0% | 11% | 29% | 32% | 22% | 6% | 100% |
| MONGOLI A LIT | HL | - | - | - | - | - | - | - | - | - | - |
| MONGOLI A LIT | SL | 10 | 6.1 | 0% | 0% | 0% | 0% | 20% | 50% | 30% | 100% |
| NDEBELE A LIT | SL | - | - | - | - | - | - | - | - | - | - |
| NEPALI A LIT | HL | - | - | - | - | - | - | - | - | - | - |
| NEPALI A LIT | SL | 17 | 5.8 | 0% | 0% | 0% | 0% | 24% | 71% | 6% | 100% |
| NORWEGI A LAL | HL | 42 | 5.6 | 0% | 0% | 5% | 12% | 19% | 43% | 21% | 100% |
| NORWEGI A LAL | SL | 39 | 5.3 | 0% | 0% | 5% | 26% | 21% | 31% | 18% | 100% |
| NORWEGI A LIT | HL | 194 | 5.6 | 0% | 0% | 3% | 11% | 30% | 34% | 21% | 100% |
| NORWEGI A LIT | SL | 134 | 5.5 | 0% | 0% | 5% | 15% | 25% | 31% | 23% | 100% |
| PERSIAN A LIT | HL | - | - | - | - | - | - | - | - | - | - |
| PERSIAN A LIT | SL | 32 | 6.8 | 0% | 0% | 0% | 0% | 9% | 0% | 91% | 100% |
| POLISH A LIT | HL | 149 | 5.4 | 0% | 0% | 2% | 16% | 30% | 40% | 12% | 100% |
| POLISH A LIT | SL | 561 | 5.1 | 0% | 0% | 4% | 25% | 32% | 29% | 9% | 100% |
| PORTUGU A | HL | 199 | 5.7 | 0% | 0% | 2% | 10% | 27% | 44% | 18% | 100% |
| PORTUGU A | SL | 87 | 5.6 | 0% | 0% | 0% | 14% | 24% | 48% | 14% | 100% |
| | J_ | O. | 0.0 | 370 | 370 | 373 | . 170 | /0 | 10 /0 | . 170 | . 00 /0 |

| | | | | | Percenta | ige of ca | ndidates | s awarde | ed grade | S | |
|--------------------------|----------|----------------------|------------|----------|-----------|-----------|-----------|-----------|-----------|-----------|--------------|
| Group 1 | Level | Number of Candidates | Mean Grade | 1 | 2 | 3 | 4 | 5 | 6 | 7 | Total |
| PORTUGU A LIT | HL | 69 | 5.2 | 0% | 0% | 0% | 16% | 49% | 29% | 6% | 100% |
| PORTUGU A LIT | SL | 73 | 4.9 | 0% | 3% | 3% | 26% | 45% | 21% | 3% | 100% |
| PUNJABI A LIT | SL | - | - | - | - | - | - | - | - | - | - |
| ROMANIA A LIT | HL | 30 | 6.0 | 0% | 0% | 0% | 3% | 27% | 37% | 33% | 100% |
| ROMANIA A LIT | SL | 22 | 5.8 | 0% | 0% | 0% | 5% | 27% | 50% | 18% | 100% |
| RUSSIAN A LAL | HL | 30 | 5.8 | 0% | 0% | 0% | 7% | 27% | 43% | 23% | 100% |
| RUSSIAN A LAL | SL | - | - | - | - | - | - | - | - | - | - |
| RUSSIAN A LIT | HL | 125 | 4.9 | 0% | 0% | 6% | 27% | 42% | 21% | 3% | 100% |
| RUSSIAN A LIT | SL | 233 | 4.9 | 0% | 1% | 10% | 25% | 34% | 21% | 8% | 100% |
| SERBIAN A LIT | HL | 37 | 5.9 | 0% | 0% | 0% | 3% | 22% | 54% | 22% | 100% |
| SERBIAN A LIT | SL | 54 | 5.9 | 0% | 0% | 4% | 4% | 19% | 52% | 22% | 100% |
| SESOTHO A LIT | HL | 26 | 6.2 | 0% | 0% | 0% | 0% | 8% | 65% | 27% | 100% |
| SESOTHO A LIT | SL | 39 | 6.2 | 0% | 0% | 0% | 0% | 13% | 56% | 31% | 100% |
| SHONA A LIT | SL | - | - | - | - | - | - | - | - | - | - |
| SINHALE A LIT | SL | - | - | - | - | - | - | - | - | - | - |
| SLOVAK A LIT | HL | 18 | 6.6 | 0% | 0% | 0% | 0% | 6% | 33% | 61% | 100% |
| SLOVAK A LIT | SL | 53 | 5.9 | 0% | 0% | 0% | 6% | 32% | 28% | 34% | 100% |
| SLOVENE A LIT | HL | 71 | 6.3 | 0% | 0% | 0% | 0% | 13% | 46% | 41% | 100% |
| SLOVENE A LIT | SL | - | - | - | - | - | - | - | - | - | - |
| SPANISH A LAL | HL | 956 | 5.1 | 0% | 0% | 3% | 22% | 43% | 28% | 4% | 100% |
| SPANISH A LAL | SL | 415 | 4.8 | 0% | 1% | 10% | 30% | 30% | 22% | 7% | 100% |
| SPANISH A LIT | HL | 4,623 | 4.7 | 0% | 1% | 8% | 33% | 39% | 17% | 2% | 100% |
| SPANISH A LIT | SL | 753 | 4.8 | 0% | 0% | 10% | 30% | 34% | 20% | 5% | 100% |
| SWAHILI A LIT | HL | - | - | - | - | - | - | - | - | - | - |
| SWAHILI A LIT | SL | 35 | 6.1 | 0% | 3% | 0% | 3% | 6% | 51% | 37% | 100% |
| SWEDISH A LAL | HL | 73 | 5.4 | 0% | 0% | 0% | 12% | 42% | 36% | 10% | 100% |
| SWEDISH A LAL | SL | 103 | 5.6 | 0% | 0% | 1% | 8% | 38% | 42% | 12% | 100% |
| SWEDISH A LIT | HL | 257 | 5.6 | 0% | 0% | 2% | 11% | 36% | 30% | 21% | 100% |
| SWEDISH A LIT | SL | 273 | 5.3 | 0% | 0% | 3% | 18% | 37% | 32% | 10% | 100% |
| TAMIL A LIT | SL | - 24 | - | - 00/ | - | - | - 00/ | - | - | - | 4000/ |
| THAI A LAL | HL | 34 | 6.4 | 0% 0% | 0% | 0% | 0% | 9% | 38% | 53% | 100% |
| THAI A LAL THAI A LIT | SL HL | 97 12 | 6.5 4.1 | 0% | 0% 17% | 0% 8% | 0% 33% | 3% 33% | 45% 8% | 52% 0% | 100% 100% |
| THAI A LIT | SL | 34 | 4.1 | 0% | 0% | 9% | 35% | 32% | 18% | 6% | |
| TIBETAN A LIT | SL | 34 | 4.0 | 0% | 076 | 970 | 33% | 32% | 10% | 0% | 100% |
| TIGRINY A LIT | SL | - | - | - | - | - | - | - | - | - | - |
| TURKISH A LIT | HL | 308 | 6.0 | 0% | 0% | 0% | 3% | 19% | 49% | 29% | 100% |
| TURKISH A LIT | SL | 224 | 5.8 | 0% | 0% | 0% | 7% | 30% | 35% | 28% | 100% |
| UKRAINI A LIT | SL | - | - | - | - | - | - | - | - | - | - |
| URDU A LIT | HL | - | - | - | - | - | - | - | - | - | - |
| URDU A LIT | SL | 13 | 5.6 | 0% | 0% | 0% | 15% | 23% | 46% | 15% | 100% |
| VIETNAM A LIT | HL | 55 | 6.1 | 0% | 0% | 0% | 0% | 2% | 87% | 11% | 100% |
| VIETNAM A LIT | SL | 87 | 6.1 | 0% | 0% | 0% | 3% | 11% | 59% | 26% | 100% |
| WELSH A LIT | SL | - | - | - | - | - | - | - | - | - | - |
| ZULU A LIT | SL | - | - | - | - | - | - | - | - | - | - |
| Group 1 Total | | 92,953 | 5.0 | 0% | 0% | 4% | 26% | 39% | 25% | 6% | 100% |
| | | | | | | | | | | | |

| | | | | | Percenta | ige of ca | ndidates | awarde | ed grade | S | |
|---------------|-------|-------------------|----------------------|----|----------|-----------------|----------|--------|----------|-----------------|-------|
| Group 2 | Level | Number of | Mean Grade | 1 | 2 | 3 | 4 | 5 | 6 | 7 | Total |
| ARABIC AB. | SL | Candidates 197 | 4.7 | 0% | 8% | 14% | 21% | 25% | 22% | 11% | 100% |
| ARABIC B | HL | 585 | 5.8 | 0% | 0% | 2% | 6% | 22% | 51% | 19% | 100% |
| ARABIC B | SL | 287 | 5.7 | 0% | 0% | 3% | 8% | 23% | 43% | 22% | 100% |
| CHINESE B | HL | 842 | 6.3 | 0% | 0% | 1% | 2% | 11% | 39% | 47% | 100% |
| CHINESE B | SL | 2,020 | 6.1 | 0% | 0% | 1% | 6% | 17% | 31% | 45% | 100% |
| CLASS.GREEK | HL | 11 | 6.3 | 0% | 0% | 0% | 0% | 9% | 55% | 36% | 100% |
| CLASS.GREEK | SL | 18 | 6.1 | 0% | 0% | 0% | 17% | 17% | 11% | 56% | 100% |
| DANISH B | HL | 135 | 5.6 | 0% | 1% | 6% | 12% | 17% | 42% | 21% | 100% |
| DANISH B | SL | 37 | 5.4 | 3% | 0% | 0% | 16% | 35% | 30% | 16% | 100% |
| DUTCH B | HL | 106 | 5.9 | 0% | 0% | 1% | 4% | 30% | 35% | 30% | 100% |
| DUTCH B | SL | 114 | 5.3 | 0% | 0% | 4% | 18% | 33% | 31% | 14% | 100% |
| ENGLISH AB. | SL | 152 | 5.5 | 0% | 0% | 3% | 14% | 32% | 33% | 18% | 100% |
| ENGLISH B | HL | 11,666 | 5.7 | 0% | 0% | 1% | 6% | 26% | 55% | 11% | 100% |
| ENGLISH B | SL | 2,192 | 5.9 | 0% | 0% | 1% | 5% | 23% | 50% | 22% | 100% |
| FINNISH B | HL | 22 | 6.5 | 0% | 0% | 0% | 0% | 9% | 32% | 59% | 100% |
| FINNISH B | SL | 35 | 6.6 | 0% | 0% | 0% | 3% | 3% | 29% | 66% | 100% |
| FRENCH AB. | SL | 2,816 | 5.0 | 0% | 3% | 12% | 19% | 26% | 26% | 15% | 100% |
| FRENCH B | HL | 3,400 | 5.3 | 0% | 2% | 8% | 16% | 24% | 34% | 17% | 100% |
| FRENCH B | SL | 11,387 | 4.9 | 0% | 1% | 10% | 23% | 33% | 26% | 7% | 100% |
| GERMAN AB. | SL | 844 | 5.0 | 0% | 1% | 11% | 25% | 26% | 26% | 10% | 100% |
| GERMAN B | HL | 1,130 | 5.8 | 0% | 0% | 3% | 8% | 23% | 37% | 30% | 100% |
| GERMAN B | SL | 1,618 | 5.2 | 0% | 1% | 6% | 19% | 32% | 29% | 13% | 100% |
| HEBREW B | SL | 36 | 5.7 | 0% | 0% | 0% | 14% | 28% | 31% | 28% | 100% |
| HINDI B | HL | 458 | 5.4 | 0% | 0% | 2% | 10% | 40% | 45% | 4% | 100% |
| HINDI B | SL | 702 | 5.8 | 0% | 0% | 0% | 5% | 22% | 60% | 13% | 100% |
| INDONESIAN B | HL | 124 | 6.3 | 0% | 0% | 0% | 0% | 8% | 59% | 33% | 100% |
| INDONESIAN B | SL | 56 | 6.1 | 0% | 0% | 0% | 0% | 16% | 55% | 29% | 100% |
| ITALIAN AB. | SL | 700 | 5.0 | 0% | 2% | 13% | 23% | 21% | 27% | 14% | 100% |
| ITALIAN B | HL | 183 | 6.1 | 0% | 1% | 6% | 7% | 8% | 28% | 50% | 100% |
| ITALIAN B | SL | 346 | 4.6 | 0% | 1% | 23% | 29% | 22% | 13% | 12% | 100% |
| JAPANESE AB. | SL | 392 | 5.0 | 0% | 4% | 14% | 20% | 21% | 28% | 14% | 100% |
| JAPANESE B | HL | 95 | 6.1 | 0% | 0% | 1% | 6% | 18% | 31% | 44% | 100% |
| JAPANESE B | SL | 444 | 5.0 | 0% | 0% | 8% | 27% | 32% | 22% | 11% | 100% |
| KOREAN B | HL | 70 | 5.7 | 0% | 0% | 4% | 13% | 20% | 34% | 29% | 100% |
| KOREAN B | SL | 42 | 5.3 | 0% | 2% | 2% | 12% | 33% | 43% | 7% | 100% |
| LATIN | HL | 290 | 5.2 | 1% | 6% | 12% | 15% | 20% | 14% | 33% | 100% |
| LATIN | SL | 888 | 4.6 | 0% | 4% | 14% | 30% | 25% | 17% | 9% | 100% |
| MALAY AB. | SL | 20 | 6.3 | 0% | 0% | 0% | 5% | 5% | 45% | 45% | 100% |
| MANDARIN AB. | SL | 1,041 | 5.3 | 0% | 2% | 10% | 16% | 19% | 25% | 27% | 100% |
| NORWEGIAN B | HL | 77 | 6.0 | 0% | 0% | 3% | 9% | 19% | 23% | 45% | 100% |
| NORWEGIAN B | SL | 57 | 5.3 | 0% | 0% | 7% | 16% | 30% | 33% | 14% | 100% |
| PORTUGUESE | HL | 69 | 6.1 | 0% | 0% | 0% | 1% | 9% | 68% | 22% | 100% |
| PORTUGUESE | SL | 60 | 5.9 | 0% | 0% | 0% | 5% | 22% | 55% | 18% | 100% |
| RUSSIAN AB. | SL | 64 | 5.9 | 0% | 0% | 3% | 13% | 14% | 28% | 42% | 100% |
| RUSSIAN B | HL | 81 | 6.6 | 0% | 0% | 0% | 0% | 9% | 26% | 65% | 100% |
| RUSSIAN B | SL | 99 | 6.3 | 0% | 0% | 0% | 1% | 13% | 40% | 45% | 100% |
| SPANISH AB. | SL | 5,153 | 5.1 | 0% | 2% | 8% | 22% | 29% | 28% | 12% | 100% |
| SPANISH B | HL | 5,655 | 5.4 | 0% | 1% | 5% | 16% | 27% | 32% | 19% | 100% |
| SPANISH B | SL | 17,799 | (<mark>5.1</mark>) | 0% | 1% | <mark>7%</mark> | 22% | 34% | 29% | <mark>7%</mark> | 100% |
| SWAHILI AB. | SL | 39 | 5.6 | 0% | 0% | 5% | 10% | 21% | 44% | 21% | 100% |
| SWEDISH B | HL | 121 | 5.8 | 0% | 0% | 2% | 12% | 21% | 35% | 30% | 100% |
| SWEDISH B | SL | 134 | 5.3 | 0% | 0% | 7% | 16% | 28% | 39% | 9% | 100% |
| Group 2 Total | | 74909 | 5.3 | 0% | 1% | 6% | 17% | 28% | 34% | 14% | 100% |

| | | | | | Percenta | ige of ca | ndidates | awarde | d grade | S | |
|------------------|-------|------------------------|------------|-----------------|-----------------|------------|----------|--------|------------------|-----------------|-------|
| Group 3 | Level | Number of Candidates | Mean Grade | 1 | 2 | 3 | 4 | 5 | 6 | 7 | Total |
| BUS.& MAN. | HL | 6,961 | 4.7 | 0% | 3% | 12% | 27% | 34% | 19% | 4% | 100% |
| BUS.& MAN. | SL | 5,223 | 4.8 | 0% | 3% | 12% | 21% | 31% | 25% | 7% | 100% |
| ECONOMICS | HL | 12,046 | 5.2 | 0% | 2% | 8% | 17% | 29% | 31% | 13% | 100% |
| ECONOMICS | SL | 8,099 | 4.7 | <mark>1%</mark> | <mark>6%</mark> | 15% | 20% | 28% | 21% | 10% | 100% |
| ENV. AND SOC. | SL | 9,520 | 4.2 | 0% | 9% | 21% | 28% | 27% | 11% | 4% | 100% |
| GEOGRAPHY | HL | 4,228 | 5.2 | 0% | 1% | 5% | 19% | 31% | 29% | 15% | 100% |
| GEOGRAPHY | SL | 3,048 | 4.7 | 0% | 6% | 13% | 25% | 26% | 21% | 9% | 100% |
| HISTORY | HL | 37,902 | 4.3 | 0% | <mark>5%</mark> | 15% | 37% | 31% | 10% | <mark>2%</mark> | 100% |
| HISTORY | SL | 6,774 | 4.6 | 0% | 3% | 11% | 30% | 38% | 15% | 2% | 100% |
| ITGS | HL | 1,560 | 4.3 | 1% | 3% | 16% | 39% | 30% | 10% | 1% | 100% |
| ITGS | SL | 1,734 | 4.3 | 0% | 4% | 19% | 34% | 27% | 13% | 2% | 100% |
| PHILOSOPHY | HL | (<mark>1,681</mark>) | 4.8 | 0% | <mark>1%</mark> | 10% | 31% | 33% | <mark>19%</mark> | <mark>6%</mark> | 100% |
| PHILOSOPHY | SL | 2,055 | 4.7 | 0% | 2% | 12% | 33% | 27% | 20% | 6% | 100% |
| PSYCHOLOGY | HL | 7,711 | 4.7 | 0% | 5% | 12% | 24% | 36% | 20% | 4% | 100% |
| PSYCHOLOGY | SL | 8,561 | 4.4 | 1% | 10% | 14% | 24% | 31% | 16% | 5% | 100% |
| SOC.CUL.ANTH. | HL | 363 | 4.9 | 1% | 4% | 9% | 22% | 32% | 22% | 10% | 100% |
| SOC.CUL.ANTH. | SL | 1,849 | 4.8 | 0% | 3% | 8% | 24% | 38% | 22% | 4% | 100% |
| WORLD RELIG. | SL | 604 | 4.7 | 0% | 1% | 15% | 26% | 36% | 16% | 5% | 100% |
| Group 3 Total | | 119,919 | 4.6 | 0% | 5% | 13% | 29% | 31% | 17% | 5% | 100% |

| | | | | | Percenta | ge of ca | ndidates | awarde | ed grade | S | |
|---------------|-------|-------------------------|----------------------|-----------------|------------|----------|------------|--------|------------|-----------------|-------|
| Group 4 | Level | Number of Candidates | Mean Grade | 1 | 2 | 3 | 4 | 5 | 6 | 7 | Total |
| BIOLOGY | HL | 26,403 | 4.3 | 1% | 9% | 19% | 25% | 25% | 16% | 5% | 100% |
| BIOLOGY | SL | (<mark>16,898</mark>) | (<mark>4.3</mark>) | <mark>1%</mark> | 10% | 21% | 25% | 24% | 16% | <mark>5%</mark> | 100% |
| CHEMISTRY | HL | 14,187 | 4.5 | 1% | 8% | 17% | 21% | 24% | 18% | 10% | 100% |
| CHEMISTRY | SL | (13,340) | 4.0 | 2% | 16% | 21% | 23% | 18% | 13% | <mark>6%</mark> | 100% |
| COMPUTER SC. | HL | 756 | 4.5 | 1% | 8% | 17% | 24% | 23% | 18% | 9% | 100% |
| COMPUTER SC. | SL | 912 | 4.2 | 3% | 11% | 23% | 18% | 24% | 15% | 7% | 100% |
| DESIGN TECH. | HL | 812 | 4.5 | 0% | 2% | 16% | 36% | 30% | 14% | 2% | 100% |
| DESIGN TECH. | SL | 699 | 3.7 | 1% | 12% | 34% | 27% | 19% | 6% | 1% | 100% |
| PHYSICS | HL | 10,001 | 4.7 | 0% | 7% | 17% | 22% | 24% | 17% | 13% | 100% |
| PHYSICS | SL | (11,456) | <mark>4.2</mark>) | 1% | 12% | 26% | 22% | 20% | 12% | <mark>8%</mark> | 100% |
| SPORTS EX SCI | SL | 864 | 4.4 | 1% | 7% | 19% | 25% | 28% | 16% | 5% | 100% |
| Group 4 Total | | 96,328 | 4.3 | 1% | 10% | 20% | 23% | 23% | 15% | 7% | 100% |

| | | | | | Percenta | ge of ca | ndidates | awarde | d grades | S | |
|--------------------|-------|----------------------|----------------------|-----------------|-----------------|----------|----------|--------|----------|-----------------|-------|
| Group 5 | Level | Number of Candidates | Mean Grade | 1 | 2 | 3 | 4 | 5 | 6 | 7 | Total |
| FURTH. MATHS | HL | 149 | 4.7 | 1% | 11% | 16% | 20% | 15% | 19% | 18% | 100% |
| MATH.STUDIES | SL | 29,235 | <mark>(4.5</mark>) | <mark>1%</mark> | <mark>8%</mark> | 13% | 25% | 27% | 17% | <mark>7%</mark> | 100% |
| MATHEMATICS | HL | 11,784 | 4.4 | 1% | 9% | 18% | 25% | 24% | 15% | 9% | 100% |
| MATHEMATICS | SL | 38,926 | (<mark>4.5</mark>) | <mark>1%</mark> | 9% | 17% | 21% | 23% | 21% | <mark>8%</mark> | 100% |
| Group 5 Total | | 80,094 | 4.5 | 1% | 9% | 16% | 23% | 25% | 19% | 8% | 100% |

| | | | | F | Percenta | ge of ca | ndidates | awarde | d grade | S | |
|---------------|-------|----------------------|----------------------|----|----------|------------|----------|------------|------------|-----------|-------|
| Group 6 | Level | Number of Candidates | Mean Grade | 1 | 2 | 3 | 4 | 5 | 6 | 7 | Total |
| DANCE | HL | 228 | 5.6 | 0% | 0% | 1% | 13% | 30% | 39% | 16% | 100% |
| DANCE | SL | 174 | 4.8 | 0% | 2% | 17% | 18% | 34% | 20% | 9% | 100% |
| FILM | HL | 1,516 | 4.7 | 0% | 3% | 13% | 25% | 36% | 17% | 5% | 100% |
| FILM | SL | 862 | 4.2 | 0% | 6% | 17% | 38% | 28% | 9% | 2% | 100% |
| MUSIC | HL | 1,243 | 4.4 | 0% | 2% | 20% | 31% | 33% | 11% | 2% | 100% |
| MUSIC | SL | 2,009 | 4.2 | 0% | 2% | 24% | 38% | 26% | 10% | 1% | 100% |
| THEATRE | HL | 2,248 | 4.8 | 0% | 2% | 13% | 29% | 27% | 21% | 9% | 100% |
| THEATRE | SL | 1,053 | 4.8 | 0% | 0% | 7% | 31% | 40% | 15% | 7% | 100% |
| VISUAL ARTS | HL | 8,319 | 4.9 | 0% | 2% | 11% | 27% | 28% | 25% | 7% | 100% |
| VISUAL ARTS | SL | 4,613 | (<mark>4.5</mark>) | 0% | 3% | 16% | 35% | 25% | 17% | 4% | 100% |
| Group 6 Total | | 22,265 | 4.7 | 0% | 2% | 14% | 30% | 28% | 19% | 6% | 100% |

| | | | | F | Percenta | ge of ca | ndidates | awarde | d grade | S | |
|------------------------|-------|----------------------|------------|----|----------|----------|----------|--------|---------|-----|-------|
| Pilot Subjects | Level | Number of Candidates | Mean Grade | 1 | 2 | 3 | 4 | 5 | 6 | 7 | Total |
| GLOB. POL | HL | 124 | 5.3 | 0% | 0% | 0% | 23% | 37% | 29% | 10% | 100% |
| GLOB. POL | SL | 49 | 5.0 | 0% | 2% | 4% | 27% | 41% | 14% | 12% | 100% |
| Pilot Subject Total | | 173 | 5.2 | 0% | 1% | 1% | 24% | 38% | 25% | 11% | 100% |

| | | | | Percentage of candidates awarded grades | | | | | | | |
|--------------------------|-------|----------------------|------------|---|----|-----|-----|-----|-----|-----|-------|
| School-Based Subjects | Level | Number of Candidates | Mean Grade | 1 | 2 | 3 | 4 | 5 | 6 | 7 | Total |
| ART HISTORY | SL | 149 | 4.2 | 1% | 7% | 26% | 28% | 18% | 13% | 7% | 100% |
| ASTRONOMY | SL | - | - | - | - | - | - | - | - | - | - |
| BEG. HINDI | SL | 20 | 5.7 | 0% | 0% | 0% | 15% | 25% | 35% | 25% | 100% |
| BEG.NYNORSK | SL | 12 | 6.2 | 0% | 0% | 0% | 0% | 17% | 50% | 33% | 100% |
| BRAZ.SOC.STU | SL | 124 | 4.8 | 0% | 2% | 14% | 31% | 23% | 21% | 10% | 100% |
| CHILE & PAC. | SL | 16 | 4.9 | 0% | 0% | 0% | 31% | 44% | 25% | 0% | 100% |
| CL.GK.ROM.ST. | SL | 17 | 5.5 | 0% | 0% | 0% | 18% | 29% | 41% | 12% | 100% |
| HUMAN RIGHTS | SL | - | = | - | - | - | - | - | - | - | - |
| MARINE SCI. | SL | 40 | 5.7 | 0% | 3% | 10% | 13% | 13% | 15% | 48% | 100% |
| PEACE&CON.ST | SL | 96 | 5.4 | 0% | 1% | 3% | 13% | 35% | 35% | 13% | 100% |
| POLITICAL TH. | SL | 57 | 5.9 | 0% | 0% | 2% | 11% | 16% | 37% | 35% | 100% |
| SCI.TECH.SOC. | SL | 19 | 5.5 | 0% | 0% | 0% | 0% | 58% | 37% | 5% | 100% |
| TURK 20TH CEN | SL | 282 | 5.5 | 0% | 1% | 1% | 12% | 30% | 39% | 17% | 100% |
| WLD ART CULT | SL | 39 | 6.1 | 0% | 0% | 3% | 0% | 21% | 44% | 33% | 100% |
| WLD. POLITICS | SL | 30 | 5.3 | 0% | 0% | 3% | 20% | 33% | 33% | 10% | 100% |
| SBS Total | | 905 | 5.2 | 0% | 2% | 8% | 17% | 26% | 30% | 17% | 100% |
| | | | | | | | | | | | |
| ALL SUBJECTS TOTAL | | 487,546 | 4.7 | 0% | 5% | 12% | 24% | 29% | 21% | 7% | 100% |

^{*} Figures for subject level combinations with a candidature of less than ten are not detailed, but are included in the group level and overall totals

